Does Monitoring Goal Progress Promote Goal Attainment? A Meta-Analysis of the Experimental Evidence

Benjamin Harkin, Thomas L. Webb, and Betty P. I. Chang University of Sheffield Andrew Prestwich, Mark Conner, and Ian Kellar University of Leeds

Yael Benn University of Sheffield Paschal Sheeran University of North Carolina at Chapel Hill

Control theory and other frameworks for understanding self-regulation suggest that monitoring goal progress is a crucial process that intervenes between setting and attaining a goal, and helps to ensure that goals are translated into action. However, the impact of progress monitoring interventions on rates of behavioral performance and goal attainment has yet to be quantified. A systematic literature search identified 138 studies (N=19,951) that randomly allocated participants to an intervention designed to promote monitoring of goal progress versus a control condition. All studies reported the effects of the treatment on (a) the frequency of progress monitoring and (b) subsequent goal attainment. A random effects model revealed that, on average, interventions were successful at increasing the frequency of monitoring goal progress ($d_+=1.98, 95\%$ CI [1.71, 2.24]) and promoted goal attainment ($d_+=0.40, 95\%$ CI [0.32, 0.48]). Furthermore, changes in the frequency of progress monitoring mediated the effect of the interventions on goal attainment. Moderation tests revealed that progress monitoring had larger effects on goal attainment when the outcomes were reported or made public, and when the information was physically recorded. Taken together, the findings suggest that monitoring goal progress is an effective self-regulation strategy, and that interventions that increase the frequency of progress monitoring are likely to promote behavior change.

Keywords: self-monitoring, self-recording, progress monitoring, self-regulation, behavior change

The present review investigates the impact of monitoring goal progress on rates of goal attainment. Goals are mental representations of desired outcomes (Austin & Vancouver, 1996)—such as to run a marathon or to be happy—and goal intentions are self-instructions to act toward those outcomes (Sheeran & Webb, 2011; Triandis, 1980). Goal intentions capture both the nature of the set goal (e.g., the number of exercise sessions that one intends to engage in this week) and how committed one is to attaining it (e.g., the strength of one's intention to exercise five times this week). Intentions are the starting point for the willful control of action (Gollwitzer & Moskowitz, 1996). However, evidence indicates

This article was published Online First October 19, 2015.

Benjamin Harkin, Thomas L. Webb, and Betty P. I. Chang, Department of Psychology, University of Sheffield; Andrew Prestwich, Mark Conner, and Ian Kellar, School of Psychology, University of Leeds; Yael Benn, Department of Psychology, University of Sheffield; Paschal Sheeran, Department of Psychology, University of North Carolina at Chapel Hill.

The research was supported by a grant from the European Research Council (ERC-2011-StG-280515) to Thomas L. Webb. The first and second authors contributed equally to this research.

Correspondence concerning this article should be addressed to Benjamin Harkin or Thomas L. Webb, Department of Psychology, University of Sheffield, Western Bank, Sheffield S10 2TN, United Kingdom. E-mail: b.harkin@sheffield.ac.uk or t.webb@sheffield.ac.uk

that intentions have only a modest impact on performance. A meta-analysis of 47 experimental studies found that a medium-to-large-sized change in intentions had a small-to-medium-sized effect on subsequent behavior (Webb & Sheeran, 2006). Evidence indicates that people who intend to exercise do not necessarily do so (Rhodes & de Bruijn, 2013), that most people want to be happier than they are (Oishi, Diener, & Lucas, 2007), and that it has become almost as traditional to fail to achieve New Year's resolutions as it is to form them in the first place (Marlatt & Kaplan, 1972; Norcross & Vangarelli, 1988). In short, forming a goal intention is not, on its own, sufficient to ensure goal attainment (for reviews, see Gollwitzer & Sheeran, 2006; Sheeran, Milne, Webb, & Gollwitzer, 2005; Sheeran & Webb, 2011; Webb, 2006).

This "gap" between intention and action (Sheeran, 2002) has led researchers to investigate which factors determine intention-behavior consistency. For instance, properties of intentions such as temporal stability (Cooke & Sheeran, 2004; Sheeran & Abraham, 2003), the extent of actual control over performance (Sheeran, Trafimow, & Armitage, 2003), and the operation of habits (Neal, Wood, Wu, & Kurlander, 2011; Ouellette & Wood, 1998) have each been shown to moderate the relationship between intention and behavior (for reviews, see Sheeran & Webb, 2011; Webb & Sheeran, 2006). There is also evidence concerning the cognitive processes that support the translation of goals into action. For

example, adopting a goal heightens the activation of goal-relevant information (Aarts, Dijksterhuis, & De Vries, 2001) and inhibits alternative goals (Shah, Friedman, & Kruglanski, 2002; for a review, see Johnson, Chang, & Lord, 2006). However, these findings raise the question: What do people actually *do* between setting and getting a goal?

Many theories in social and health psychology accord goal intentions the key role in determining behavior, including the Theory of Reasoned Action (Fishbein, 1980; Fishbein & Ajzen, 1975), the Theory of Planned Behavior (Ajzen, 1991), Social Cognitive Theory (Bandura, 1986, 1991, 1999), the Model of Interpersonal Behavior (Triandis, 1977, 1980), Protection Motivation Theory (Rogers, 1983), the Prototype-Willingness Model (Gibbons, Gerrard, Blanton, & Russell, 1998; Gibbons, Gerrard, & Lane, 2003), and Locke and Latham's (1990) Theory of Goal Setting. However, for the most part, these theories do not specify the processes that intervene between intention formation and goal attainment (de Bruin et al., 2012). An important exception is Control Theory (Carver & Scheier, 1982; Powers, 1973). According to Control Theory, goal setting simply reflects the adoption of a reference value or standard for performance. For example, someone who decides to try to lose weight might aim to lose 2 lbs a week. The crucial activity of goal striving, however, is monitoring goal progress—that is, evaluating one's ongoing performance relative to the standard—and responding accordingly.

Monitoring goal progress involves periodically noting qualities of the target behavior (e.g., how much one has eaten) and/or outcome (e.g., how much weight one has lost) and comparing these perceptions with the desired standard (e.g., lose 2 lbs; Baumeister & Vohs, 2007; Carver & Scheier, 1982; Webb, Chang, & Benn, 2013). Progress monitoring should promote goal attainment because it serves to identify discrepancies between the current state and the desired state, and thus enables people to recognize when additional effort or self-control is needed (Fishbach, Touré-Tillery, Carter, & Sheldon, 2012; Myrseth & Fishbach, 2009). For example, dieters who monitor their intake of calories can better decide whether they should allow themselves to have an extra helping of food. Expending effort or exerting self-control serves to bring behavior in line with a standard. However, progress monitoring precedes efforts to reduce discrepancies—discrepancies must first be identified before people can adjust their behavior appropriately.

A number of models posit a central role for progress monitoring, including Feedback Intervention Theory (Kluger & DeNisi, 1998), Goal Setting Theory (Latham & Locke, 1991), Field Theory (Lewin, 1951), models of self-awareness (e.g., Duval & Wicklund, 1972), Kanfer and Karoly's (1972) account of self-regulation, the Test-Operate-Test-Exit system (Miller, Galanter, & Pribram, 1960), the "living systems perspective" (Ford, 1987), and the Model of Multiple-Goal Pursuit (Louro, Pieters, & Zeelenberg, 2007). Like Control Theory, these models suggest that the real "work" of goal striving involves monitoring goal progress and acting on discrepancies. Prompting the self-monitoring of goal progress is also frequently deployed as a technique for promoting behavior change. A recent review reported that 38% of interventions designed to promote healthy eating and physical activity incorporated progress monitoring (Michie, Abraham, Whittington, McAteer, & Gupta, 2009). Monitoring goal progress is also an important component of clinical practice (for reviews, see Febbraro & Clum, 1998; Korotitsch & Nelson-Gray, 1999) and interventions designed to reduce energy usage (for a review, see Abrahamse, Steg, Vlek, & Rothengatter, 2005).

Despite the theoretical and empirical prominence of progress monitoring, however, the field lacks an empirical synthesis of its impact on goal attainment. There are numerous meta-analytic reviews of the impact of goal intentions on goal attainment (e.g., Albarracín, Johnson, Fishbein, & Muellerleile, 2001; McEachan, Conner, Taylor, & Lawton, 2011; Ouellette & Wood, 1998; Sheeran, 2002; Webb & Sheeran, 2006) and the factors that influence people's ability to act on discrepancies such as trait self-control (de Ridder, Lensvelt-Mulders, Finkenhauer, Stok, & Baumeister, 2012), ego-depletion (Hagger, Wood, Stiff, & Chatzisasrantis, 2010), and if-then planning (Gollwitzer & Sheeran, 2006). However, it is not yet clear whether, or to what extent, monitoring goal progress promotes goal attainment. The present review therefore quantifies the impact of progress monitoring on rates of behavioral performance and goal attainment. In so doing, the review both Tests Control Theory (and related theories) and assesses the utility of progress monitoring as a behavior change technique (Abraham & Michie, 2008).

Available Evidence Concerning the Relation Between Progress Monitoring and Goal Attainment

The available evidence offers a mixed picture of the impact of progress monitoring on goal attainment. Some studies have observed that progress monitoring promotes goal attainment. For example, Polivy, Herman, Hackett, and Kuleshnyk (1986, Study 1) investigated the effect of being able to monitor consumption on unhealthy eating. Female dieters were asked to taste some chocolates and to eat as many as they needed to evaluate them accurately. Polivy et al. (1986) manipulated how easy it was for participants to monitor their consumption; some participants were asked to leave their chocolate wrappers on the table, while others were asked to place them in a wastebasket that was already half full of wrappers. The main finding was that participants who were asked to leave their wrappers on the table ate fewer chocolates than participants who were asked to put their wrappers in the wastebasket, presumably because leaving the wrappers on the table made it easier for participants to monitor how many chocolates they had eaten.

Evidence also points to a relationship between the ability to identify discrepancies (between the current state and desired state) and self-control. For example, Skoranski et al. (2013) found that, relative to normal weight children, obese children were poorer at monitoring their performance on a variant of the Stroop task, as indicated by blunted error-related negativity in their neural activation. This finding suggests that problems identifying when actions deviate from goals may hamper self-regulation and could have contributed to their obesity (Smith & Mattick, 2013, reported a similar relationship among heavy drinkers). Similarly, Chambers and Swanson (2012) found that people who were successful in maintaining weight loss tended to monitor their weight and have a clearly defined upper limit (a "trigger point," such as an increase in dress size or gaining 10 lbs) at which they would take action to reduce their weight.

Other studies have observed no effects of progress monitoring on outcomes, however. For example, DeWalt et al. (2006) randomly allocated patients with heart failure to receive usual care or

an intervention emphasizing the importance of daily self-weighing. Although patients who were exposed to the intervention reported monitoring their weight daily, there was no difference in quality of life at 12 months. A review by Michie, Abraham, Whittington, McAteer, and Gupta (2009) also reported no significant bivariate association between the use of progress monitoring as an intervention technique and effect sizes obtained in physical activity and dietary interventions (see Table S5 in the Supplementary Materials of Michie et al., 2009; http://dx.doi.org/10.1037/a0016136.supp). Some studies have even found that progress monitoring has detrimental outcomes. For instance, Carli et al. (2008) reported that participants who were asked to monitor their sun exposure using a UV-meter actually spent more time in the sun, used fewer sun protective measures, and experienced greater sunburn than participants who were not asked to use a UV-meter. In short, the impact of progress monitoring on goal attainment differs across primary studies.

Extant reviews of the literature also have not clarified the role of progress monitoring in goal attainment. Narrative reviews have been criticized as being subjective, scientifically unsound, and inefficient (Light & Pillemer, 1984). Furthermore, these reviews do not permit inferences about the magnitude of the effect of progress monitoring on outcomes (e.g., Abrahamse et al., 2005; Korotitsch & Nelson-Gray, 1999). Previous quantitative syntheses of the impact of progress monitoring exhibit three important limitations. First, some reviews include only a relatively small number of studies (e.g., Richardson, Newton, Abraham, Sen, Jimbo, & Swartz, 2008, could locate only nine studies examining the impact of pedometers on weight loss) or focus on specific contexts (e.g., Febbraro & Clum[rquote]s, 1998, review focused on the effects of self-monitoring on adult problem behaviors), and so preclude generalizations. Second, previous reviews have not computed the effect of interventions on the frequency of progress monitoring, and so we do not know whether interventions designed to promote progress monitoring actually succeeded in doing so. This is particularly problematic as many interventions incorporate progress monitoring alongside other behavior change techniques (BCTs). For example, Burke, Giangiulio, Gillam, Beilin, and Houghton (2003) provided participants with a 16-week program designed to promote physical activity and healthy eating. Completing activity diaries was just a small part of the larger intervention program (that, according to Michie et al., 2009, included 14 other BCTs). Without examining the effects of such interventions on the frequency of progress monitoring, it is difficult to isolate the effects of progress monitoring on goal attainment. Finally, some reviews have merely assessed the correlation between progress monitoring and outcomes. For instance, Michie et al. (2009) regressed effect sizes on the presence versus absence of a progress monitoring component in relevant interventions (respectively coded 0 and 1 by the researchers). Thus, a meta-analytic integration of the experimental evidence is needed to draw firm conclusions about whether, and to what extent, progress monitoring promotes rates of behavioral performance and goal attainment.

Moderators of the Impact of Progress Monitoring on Goal Attainment

Several variables could influence the impact of progress monitoring on goal attainment. The present review delineates three broad classes of moderator variables pertaining to the characteristics of the intervention, study methodology, and sample, respectively.

Intervention characteristics. To answer both conceptual and practical questions about when and how progress monitoring influences goal attainment, it is important to examine the nature of progress monitoring prompted by the intervention. Drawing upon conceptual frameworks for understanding the nature of progress monitoring (e.g., Anseel, Beatty, Shen, Lievens, & Sackett, 2015; Ashford & Cummings, 1983; Wilde & Garvin, 2007) and careful examination of extant interventions designed to promote progress monitoring (i.e., a combined "top-down" and "bottom-up" approach, as advocated by Koole, 2009; Skinner, Edge, Altman, & Sherwood, 2003; Webb, Miles, & Sheeran, 2012), we identified six key dimensions that could be used to code how goal progress was monitored in each of the interventions identified in the present review (see Table 1).

The first dimension is the focus of monitoring, which distinguishes between monitoring behavior versus monitoring the outcomes of behavior (e.g., Michie et al., 2011; Michie et al., 2013). For example, people seeking to lose weight could keep track of their snacking behavior, or they could keep track of their weight (a likely outcome of snacking behavior). We predict that a match between the focus of monitoring (behavior vs. outcome) and the dependent variable (behavior vs. outcome) will improve performance. Thus, we expect that monitoring behavior (e.g., snack intake) will have a larger impact on subsequent behavior (e.g., the number of snacks consumed) than on outcomes (e.g., weight loss), whereas focusing on outcomes will have a larger impact on subsequent outcomes than on behavior. This is because behavioral discrepancies are informative about the need to adjust the specific behavior but may say little about outcomes that are likely determined by multiple behaviors. Outcome discrepancies, on the other hand, may suggest the need to increase effort on multiple behaviors in order to reach the desired outcome but may say little about any particular behavior (as substitute behaviors could serve the same ends; Kruglanski et al., 2002).

The second dimension concerned whether interventions asked participants to monitor their progress in public or in private. Protocols that require participants to monitor their progress in public (e.g., weigh themselves during a weight loss class, Samuel-Hodge et al., 2009) or to submit reports on their goal progress (e.g., step counts, De Cocker, De Bourdeaudhuij, & Cardon, 2008; diaries of peak flow or symptoms related to asthma, Buist, Vollmer, Wilson, Frazier, & Hayward, 2006) may engender a greater sense of public commitment to the goal (Cialdini, 2001; Kiesler, 1971), accountability (e.g., Stuckey et al., 2011), presentational concerns (Schienker, Dlugolecki, & Doherty, 1994), or experimenter demand (Zizzo, 2010), each of which could serve to promote goal attainment.

The third dimension involved whether or not participants were asked to physically record the information obtained from monitoring (e.g., write the information in a diary). This form of monitoring has been termed "self-recording" (Korotitsch & Nelson-Gray, 1999). Physical logs, even if kept private, can provide the opportunity for the person to examine and reflect on their progress toward the goal over time, and potentially identify actions that promote or hamper goal progress. We therefore expected that interventions that prompted participants to physically record the

Table 1
Dimensions of Progress Monitoring

Dimension	Definition	Example
	Focus of progress monitoring	
Monitor behavior	The person monitors their behavior(s)	A person uses a pedometer and records the number of steps that they take
Monitor outcomes	The person monitors the outcome(s) of their behavior (including thoughts and feelings)	A person weighs themselves and records their weight on a graph
	Public vs. private monitoring	
Public monitoring	Progress is monitored in a public context	A person weighs themselves at a dieting group, in front of others who are trying to lose weight
Private monitoring (reported)	Progress is monitored privately, but the information derived from progress monitoring is reported to at least one other person	A person weighs themselves and telephones a research assistant to report their weight
Private monitoring (not reported)	Progress is monitored privately, and the information derived from progress monitoring is not reported to anyone else	A person weighs themselves, but does not report their weight to anyone
	Recording of monitoring	
Monitoring is recorded	The information obtained from monitoring is physically recorded	A person weighs themselves and writes this information in their diary
Monitoring is not recorded	The information obtained from monitoring is not recorded in any way	A person weighs themselves, but does not record or report this information
	Reference value ^a	
Past	Goal progress is compared with a past state or previous rate of progress	A person compares how much they weigh now, with how much they weighed previously
Desired (future) target	Goal progress is compared with a desired future state or goal	A person compares how much they weigh now, with how much they would like to weigh
Others	Goal progress is compared with others progress or states (close others or those striving for a similar goal)	A person compares how much they weigh now, with how much others around them weigh
	Monitor rate of progress vs. distance from the	e goal
Monitor rate of progress toward a goal	The person monitors their rate of progress toward a specified goal	A person notes that they weigh 1 kg less each week
Monitor distance from the goal	The person monitors how far they are away from a goal or starting point	A person notes that they weigh 6 kg more than desired
	Passive vs. active monitoring	
Passive monitoring	The person attends to information about progress that can be accessed without deliberate effort; that is, information that is readily available in the environment	A person notices that clothes feel looser than before, recognizes that a number of friends have commented on their weight loss, or receives text alerts with their weight
Active monitoring	The person makes deliberate efforts to attend to goal- related behavior, and/or seeks out information about goal-related outcomes	A person steps on a set of weighing scales or records the amount of exercise performed

^a Because participants asked to monitor their progress toward a specified goal might evaluate their progress with respect to different reference values (e.g., participants asked to walk 10,000 steps per day might compare the number of steps that they took on a particular day with this value or to the number of steps that they took the previous day), we suggest that the nature of the reference value should only be coded if the intervention explicitly directs participants to monitor their progress with respect to a particular reference value.

information that they obtain from monitoring their goal progress would obtain larger effects on goal attainment than interventions that did not have this requirement.

Assessing goal progress involves comparing the current state with a reference value (Carver & Scheier, 1982, 1990). The effects of progress monitoring on goal attainment might, therefore, also be influenced by the nature of the reference value against which participants evaluate their progress. The fourth dimension of progress monitoring examined here concerned whether reference values took the form of (a) a desired target or goal (e.g., target blood sugar levels, Bell, Fonda, Walker, Schmidt, & Vigersky, 2012); (b)

a reference value in the past (e.g., with respect to previously abnormal HBA1C levels; Farmer et al., 2007); or (c) comparison with others (e.g., comparing level of exercise with that of others; Hurling et al., 2007).

The fifth dimension on which approaches to progress monitoring can differ distinguished between monitoring distance from a goal versus rate of progress toward the goal. Goal Setting Theory (Locke & Latham, 1990) proposed that the absolute size of the discrepancy between current and desired states (i.e., the distance from the goal) determines subsequent effort. According to Carver and Scheier (1982, 1990), however, it is not only the absolute

discrepancy between the current state and the reference value that matters, but also the *rate* with which progress is being made (or not made). For example, a dieter may be a long way from their goal of losing 30lbs, but if they have lost 4 lbs over the preceding week then they are likely to feel pleased with their rate of progress, which could galvanize effort.

The final dimension of progress monitoring examined the distinction between passive versus active monitoring. This distinction originated in organizational psychology (e.g., Anseel, Beatty, Shen, Lievens, & Sackett, 2015; Ashford & Cummings, 1983) and the literature on information seeking (e.g., Berger, 2002). Passive monitoring involves obtaining information about progress without having to make deliberate efforts to seek out and scrutinize that information. For example, passive monitoring of progress toward a weight loss goal could involve noticing that clothes feel looser than before (Chambers & Swanson, 2012), or realizing that friends have commented on how slim one looks. In contrast, active monitoring involves actively seeking out and attending to information about goal progress (e.g., deliberately weighing oneself).

In addition to the six dimensions of progress monitoring outlined in Table 1, we also examined the method used to promote progress monitoring. For example, Acharya, Elci, Sereika, Styn, and Burke (2011) compared the effects of monitoring dietary and exercise behavior using a personal digital assistant (PDA) versus a written diary and observed no significant differences in weight loss. Given the range of methods that can be used to monitor goal progress and the increasing availability of technology to support self-monitoring (Conroy, Yang, & Maher, 2014), it is important to compare the effects of different methods on both the frequency of progress monitoring and goal attainment.

We also considered whether the source and the duration of the intervention influenced effect sizes. Research on persuasion suggests that the source of the message has an important influence on its impact (Chaiken, 1980; Maddux & Rogers, 1980, see Wilson & Sherrell, 1993, for a review). It is possible that interventions designed to promote progress monitoring that are delivered by credible or expert sources (e.g., health professionals) improve adherence and goal attainment compared with interventions delivered by other parties (e.g., researchers; for reviews of the effects of source credibility, see Eisend, 2004; Kumkale & Albarracin, 2004; Latimer, Brawley, & Bassett, 2010; Pornpitakpan, 2004). It is less clear how the duration of the intervention might be expected to influence effect sizes. On the one hand, monitoring progress over a longer period of time could provide more extensive and useful information, and afford greater opportunity to change behavior and outcomes. Thus, we might expect a "dose-response" relationship such that the length of time over which participants monitor their goal progress is related to the size of the change in goal attainment. On the other hand, monitoring progress may become less informative over time, or the person may habituate to the information obtained from progress monitoring (Ashford & Cummings, 1983; Webb, Chang, & Benn, 2013). Therefore, longer periods of monitoring may not confer additional benefit.

The final intervention characteristic concerns the use of additional BCTs alongside progress monitoring (Abraham & Michie, 2008). Michie et al. (2009) found that combining progress monitoring with one of four other BCTs (intention formation, specific goal setting, feedback on performance, and review of behavioral goals) was associated with larger effects of interventions on phys-

ical activity and diet. Similar findings have been reported in systematic reviews of behavioral interventions for weight control (Dombrowski et al., 2012), physical activity and healthy eating (Greaves et al., 2011), and problem behaviors (Febbraro & Clum, 1998). The present meta-analysis therefore coded the use of additional BCTs alongside monitoring of behavior and/or outcomes. We also separated immediate from delayed feedback (on behavior vs. outcomes, respectively) because previous research has shown that immediate feedback is more beneficial than delayed feedback (e.g., in learning contexts, Dihoff, Brosvic, Epstein, & Cook, 2004; Opitz, Ferdinand, & Mecklinger, 2011).

Methodological characteristics. The second category of moderator variables relates to methodological characteristics of the primary studies, and includes (a) The nature of the comparison group; (b) the nature of the focal goal; (c) how key variables were measured (e.g., self-report vs. objective assessment); (d) study quality; (e) publication status; and (f) participant characteristics. Progress monitoring interventions have been compared with control conditions that do not involve monitoring (e.g., Spence et al., 2009, asked participants in the intervention condition, but not the control condition, to return a diary of their step counts as recorded by a pedometer), control conditions where participants monitor their progress but in a different manner to the treatment condition (e.g., Beasley et al., 2008, compared the use of PDAs with paper diaries for monitoring food intake), and control conditions where participants monitor their progress to a lesser extent than do participants in the treatment condition (e.g., Gokee LaRose, Gorin, & Wing, 2009, had participants in the control condition weigh themselves only once a week, whereas participants in the treatment were asked to weigh themselves daily). Reviews in other domains have shown smaller effects for interventions when compared with active control conditions than when compared with passive control conditions (e.g., Portnoy, Scott-Sheldon, Johnson, & Carey, 2008), and so we expected that the effect of interventions designed to promote progress monitoring would be larger if the control conditions did not involve progress monitoring.

We also anticipated that the effects of progress monitoring might vary for different goals. For example, self-monitoring of blood glucose levels could be an effective way to manage diabetes (Allemann, Houriet, Diem, & Stettler, 2009; Coster, Gulliford, Seed, Powrie, & Swaminathan, 2000), while self-weighing may have a smaller impact on weight loss (Burke, Wang, & Sevick, 2011; VanWormer, French, Pereira, & Welsh, 2008). The methodological rigor of the primary studies might also influence the validity of estimated effect sizes (Juni, Altman, & Matthias, 2001; Moher et al., 1999; Moja et al., 2005; Oxman & Guyatt, 1988). We therefore rated aspects of study quality including participant blinding, experimenter blinding, and the type, quality, and success of randomization. As unpublished studies may use less rigorous methods than published studies, publication status was also coded. Finally, the type of sample (e.g., general public vs. people with particular health conditions), and the mean age and gender composition of the sample was also coded.

The Present Review

The foregoing discussion indicates that progress monitoring constitutes a key component of Control Theory and other leading models of goal-directed behavior, and is a crucial process that intervenes between intention formation and goal attainment. However, despite the conceptual significance of progress monitoring, and its increasing deployment as a technique for promoting behavior change, empirical evidence concerning the role of progress monitoring is equivocal. A meta-analytic review is needed to quantify the impact of progress monitoring on rates of behavioral performance and goal attainment.

The present meta-analysis includes only studies that randomly allocated participants to a treatment condition designed to promote progress monitoring versus a control condition. The review assesses the impact of interventions on both the frequency of progress monitoring and rates of goal attainment. We also test the predictions that (a) The effect of the interventions on goal attainment are mediated by changes in progress monitoring, and (b) intervention effects on outcomes are mediated by changes in behavior among participants who monitored their goal progress. Finally, we assess whether dimensions of progress monitoring and other intervention, methodological, and sample characteristics influence effect sizes.

Method

Selection of Studies

There were three inclusion criteria for the review. First, studies had to randomly assign (adult, human) participants to a treatment condition that received an intervention designed to promote monitoring of goal progress, or a control condition that received either an active, comparison intervention (e.g., an intervention that also prompted progress monitoring, but in a different manner or to a lesser degree than the treatment condition) or a no-intervention group (e.g., a waiting list control group). Interventions were deemed to have prompted progress monitoring if participants were invited to monitor their behavior (e.g., to use a pedometer) and/or the outcomes of their behavior (e.g., to weigh themselves). Second, studies had to measure the frequency of progress monitoring following the intervention. Finally, studies had to include a measure of behavior(s) (e.g., step count) or outcome(s) (e.g., levels of glycated haemoglobin [HbA1c], weight) in the wake of the intervention.1

The sample of studies was generated via a computerized search of social scientific databases (those accessed by Web of Knowledge,² as well as UMI Dissertation Abstracts). Three search filters were used, one for randomized control trials (random* AND intervention or random* AND experiment*),3 one for progress monitoring designed to reflect different terms for self-monitoring and methods that interventions might use to invoke progress monitoring (monitor* OR progress OR track OR diary OR website OR Personal Digital Assistant OR Phone OR pedometer OR meter OR self-weigh*), and one filter for the dependent variable (goal OR behav* OR outcome OR perform* OR consum*). Articles had to include at least one term from each of the filters in the title, abstract, or keywords. We also (a) considered all of the articles that cited Carver and Scheier's (1982) article on Control Theory; (b) searched the reference lists of reviews of self-monitoring in other domains (e.g., proenvironmental behavior, Abrahamse et al., 2005; clinical practice, Korotitsch & Nelson-Gray, 1999; educational, Webber, Scheuermann, McCall, & Coleman, 1993; and organizational settings, Anseel et al., 2015; Ashford, 2003); (c) examined the reference lists in each article that was deemed suitable for inclusion (ancestry approach; Johnson, 1993); and (d) sent e-mails requesting published and unpublished data to the distribution lists of the European Association of Social Psychology, European Health Psychology Society, Society for Personality and Social Psychology, and the British Psychological Society (Social Psychology Section).

Figure 1 shows the flow of information through the review. Of the 22,054 articles that were initially identified, 21,556 were obtained from the database search and 498 from citations of Carver and Scheier (1982); 9,753 duplicates were removed. During initial screening, the title, abstract, and keywords were considered. The majority of articles rejected at this stage did not randomly assign participants to conditions. For example, Poirier and Cobb (2012) examined engagement with a web-based intervention. However, the impact of engagement (on the frequency of progress monitoring and goal attainment) was not evaluated with respect to a control condition, which did not receive the intervention. Of the 12,301 articles screened in this manner, 636 studies were identified as potentially eligible for inclusion. These studies were then evaluated in detail. Two-hundred and 19 studies (34%) were excluded because they did not include a measure of progress monitoring following the intervention (e.g., Gillis, Lumley, Mosley-Williams, Leisen, & Roehrs, 2006; Levy, Xu, Daly, & Ely, 2013). A further 141 studies (22%) did include a measure, but did not report sufficient data for us to be able to compute an effect size and this information could not be obtained by e-mailing the author(s) (e.g., Reijonsaari et al., 2012). Eighty-one studies (13%) were excluded because they did not randomly assign adult participants to an intervention condition designed to promote self-monitoring of goal progress (e.g., Graham et al., 2013; Te Velde, Wind, Perez-Rodrigo, Klepp, & Brug, 2008). Nineteen studies (3%) were excluded as they outlined a method for a future study (e.g., described the protocol for an RCT; e.g., Focht et al., 2012; Ma et al., 2013). Seventeen studies (3%) were excluded because they reported additional effects of data already included in the review (e.g., Farmer et al., 2009, and French, Wade, Yudkin, Neil, Kinmonth, & Farmer, 2008, reported findings from the same dataset as

¹ The measures of progress monitoring and goal attainment needed to be empirically distinct. For example, studies that prompted participants to monitor their blood glucose levels and then used frequency of monitoring as a measure of goal attainment were not suitable for inclusion. However, studies that prompted participants to monitor their blood glucose levels were included if an independent outcome measure like blood glucose levels (e.g., HbA1c levels) was used as a measure of goal attainment.

Databases include the Science Citation Index Expanded (1900–present), Social Sciences Citation Index (1956–present), Arts & Humanities Citation Index (1975–present), Conference Proceedings Citation Index—for Science and for Social Science & Humanities (1990–present), Book Citation Index—for Science and for Social Science & Humanities (2005–present), Current Chemical Reactions (1985–present), Index Chemicus (1993–present), BIOSIS Citation Index (1926–present), BIOSIS Previews (1969–present), Current Contents Connect (1998-present), Data Citation Index (1900–present), Derwent Innovations Index (1963–present), MEDLINE (1950–present), SciELO Citation Index (1997–present), and the Zoological Record (1864–present).

³ It was not possible to use random OR intervention/experiment* as recommended by Haynes, McKibbon, Wilczynski, Walter, and Werre (2005) as this combination of search terms produced over half a million records in Web of Science, even when combined with the other search filters.

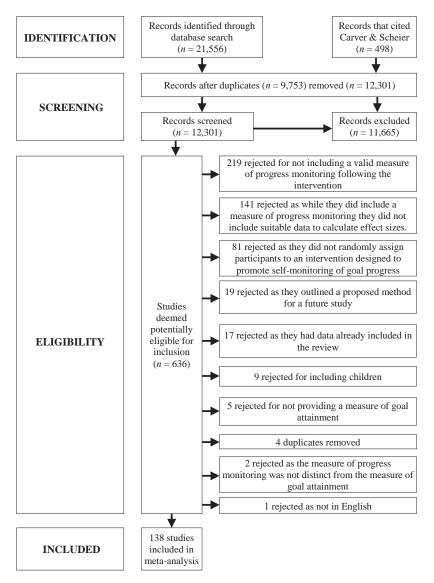


Figure 1. Flow of information through the review.

Farmer et al., 2007). Nine studies (1%) were excluded because they focused on children (e.g., Belzer et al., 2014; Brown, Dunn, & Budney, 2014), and five studies (1%) were excluded as they did not measure goal attainment in the wake of the intervention (e.g., Olson, Schmidt, Winkler, & Wipfli, 2011). Finally, we rejected four duplicate studies, along with two studies where the measure of progress monitoring was not sufficiently distinct from the measure of goal attainment (Carr et al., 2013; Williams et al., 2006) and one study that was not written in English (Wang, Kueffer, Wang, & Maercker, 2014). Table 2 presents the characteristics and effect sizes for each included study. (An asterisk precedes each of these articles in the reference list.)

Data Extraction

Coding of study characteristics. For each study, we coded the following methodological characteristics: (a) bibliographic information (e.g., publication status); (b) the nature of the focal behavior or outcome (e.g., weight, HbA1c levels, steps taken); (c) the nature of the measures of progress monitoring and goal attainment (i.e., self-report or objective); and (d) aspects of study quality as defined by Chalmers et al. 1990; e.g., participant and experimenter blinding, randomization success, method of randomization, quality of randomization). We also coded the following characteristics of the focal sample: (a) the type of sample (i.e., general public, university students, specific sample); (b) the average age of participants in the treatment condition; and (c) the proportion of females in the treatment condition. Finally, we coded the following characteristics of each intervention: (a) whether participants were prompted to monitor behavior or the outcomes of behavior; (b) whether progress was monitored in public or in private (the latter category was further divided into monitoring in private and not reported vs. monitoring in private and the information was re-

Table 2
Effect Sizes for Progress Monitoring and Goal Attainment for Studies Included in the Meta-Analysis

	Progress monitoring				Effect size (d)		
Study	Progress monitoring method	Focal behavior/outcome	$N_{ m E}$	$N_{\rm C}$	PM	GA	
Abrahams et al. (2010)	Diary	Prophylaxis use	125	128	.27*a	.15°	
Abraira et al. (1995)	SMBG	BG	75	78	2.41***a	.47**c	
Acharya et al. (2011)	PDA	Weight	129	62	.66***a	.12 ^{de}	
Akers et al. (2012)	Tracking sheets	Weight, diet	18	21	13***a	02^{d}	
Allen et al. (2013) Comp. 1 ^f	Phone	Weight	11	4	2.76***b	.45 ^d	
Allen et al. (2013) Comp. 2 ^g	Phone	Weight	10	4	2.71**b	.42 ^d	
Allen et al. (2013) Comp. 3 ^h	Phone	Weight	10	4	2.02**b	10^{d}	
Amsberg et al. (2009)	Blood sugar	BG	36	38	.70**a	.47°	
An et al. (2006)	Website	Smoking	257	260	10.72***b	.45***	
Anderson et al. (2001)	Diary	Weight	18	13	4.31***b	3.21***	
Andrews et al. (2011)	Pedometer	BG	240	246	4.11***b	02 ^{de}	
					4.11 .17 ^a	02 .84*c	
Antypas & Wangberg (2014)	Website	PA	27	37			
Arbour & Martin Ginis (2008)	Log book	PA	25	17	.10 ^a	.50 ^{de}	
Aronson (2006)	Diary	Medication adherence	19	19	61 ^a	.11°	
Atienza et al. (2008)	PDA	Diet	16	11	2.95***b	.51 ^d	
Beasley et al. (2008)	Diary	Weight	71	78	$.00^{a}$.25 ^d	
Bell et al. (2012)	Log/diary	BG	31	33	36^{a}	.32 ^d	
Berg et al. (1997)	Diary	Asthma	31	24	4.32***a	.12 ^{de}	
Blasco et al. (2012)	Internet	CAD	87	83	4.07***b	$.09^{d}$	
Boutelle et al. (1999)	Diary	Weight	26	31	.47 ^a	1.64*	
Brindal et al. (2013)	Phone	Weight	21	23	.95**a	.37 ^{de}	
Buist et al. (2006)	Diary	Asthma	149	147	$.00^{a}$.16 ^{de}	
Caldwell et al. (2005)	Diary	Heart failure	20	16	.62 ^a	1.01**d	
Carli et al. (2008)	UV meter	Sun protection	46	40	3.39***b	51*c	
Carter et al. (2013) Comp. 1 ⁱ	Phone	Weight, diet, PA	40	20	.94**a	.30 ^d	
Carter et al. (2013) Comp. 2 ^j	Phone	Weight, diet, PA	27	20	.14 ^a	33 ^d	
Chambliss et al. (2011)	PDA	Weight	34	33	59*a	08°	
Chao (2010)	Step log	PA	20	20	3.52***b	.27 ^d	
Chau et al. (2012)	PDA	COPD	22	18	3.64***b	05^{d}	
Chau et al. (2012) Cho et al. (2006)	SMBG	BG	35	36	.50*a	.82**d	
Clarke et al. (2009)	Website		58	58	2.58***b	.81***	
		Depression			.26**a	.13 ^d	
Coughlin et al. (2013) Comp. 1 ^k	Diary D:	Diet	292	144	.20 .38***a	.13* .27***dl	
Coughlin et al. (2013) Comp. 2 ¹	Diary	Diet	301	144	.38 4.17***b		
Cussler et al. (2008)	Website	Weight, diet, PA	38	40		.01°	
D'Eram (1987) Comp. 1 ^m	SMBG	Weight	15	6	.42ª	.54 ^{de}	
D'Eramo (1987) Comp. 2 ⁿ	SMBG	Weight	19	6	.51 ^a	.53 ^{de}	
De Blok et al. (2006)	Diary	PA	8	8	4.61***b	1.50***de	
De Cocker et al. (2008)	Pedometer	PA	51	52	.38ª	11 ^{de}	
De Cocker et al. (2012)	Diary	PA	32	37	19^{a}	.51 ^d	
Dennis et al. (2012)	Website	Weight, diet, PA	18	21	3.39***b	06^{de}	
Dennison et al. (2014) Comp. 1°	Website	Weight, diet, PA	247	138	2.35***b	.91****	
Dennison et al. (2014) Comp. 2 ^p	Website	Weight, diet, PA	264	138	2.09***b	.77**d	
DeWalt et al. (2006)	Diary	Healthcare use	52	59	1.22***a	19^{c}	
Domingo et al. (2011)	Website/television	Healthcare use	44	42	3.48***b	11^{c}	
Duran et al. (2010)	SMBG	BG	99	62	2.28***a	2.70****	
Farmer et al. (2007) Comp. 1 ^q	SMBP	BG	150	76	3.31***b	$.16^{dq}$	
Farmer et al. (2007) Comp. 2 ^r	SMBP	BG	151	76	2.97***b	.20 ^{dr}	
Gajecki et al. (2014)	Phone	Alcohol	341	489	3.50***b	19^{*de}	
Gokee LaRose et al. (2010)	Diary	Weight	21	23	.96***b	-1.22**d	
Gokee LaRose et al. (2009)	Digital scales	Weight	20	17	1.12***a	.10 ^d	
Gold et al. (2007)	Website	Diet	51	50	.58***a	.46*d	
Goto et al. (2014)	Phone	PA, blood coagulation	16	16	4.11***b	.05 ^{de}	
					3.08***b	.03***d	
Goulis et al. (2004)	Phone	Weight, BP, Physiol.	45	77	3.08****b	.57**a .42 ^{de}	
Haapala et al. (2009)	Phone	Weight, diet, PA	45	40			
Haddock et al. (2014)	Website	Weight, diet, PA	229	253	.91***a	.25**d	
Hannum et al. (2004)	Diary	Weight, diet	26	27	.16 ^a	.38 ^d	
Hellerstedt & Jeffrey (1997) Comp. 1 ^s	Phone	Weight	20	11	4.32***b	-1.48^{**d}	
Hellerstedt & Jeffrey (1997) Comp. 2 ^t	Phone	Diet, PA	17	11	3.70***b	.83 ^d	
Helsel et al. (2007)	Diary	Weight	21	21	.23ª	.07 ^d	
11Cisci ct al. (2007)	Diary	*** C1511t			.23	.21°	

 $(table\ continues)$

Table 2 (continued)

	Progress monitoring				Effect size (d)		
Study	method	Focal behavior/outcome	$N_{ m E}$	$N_{\rm C}$	PM	GA	
Hurling et al. (2007)	Website	Weight, PA	47	30	3.71***b	2.86***	
Hyman et al. (1998)	Diary	Cholesterol	65	58	3.44***b	.10 ^d	
Janson et al. (2003)	Diary	Asthma	31	27	09^{a}	.72***	
Janson et al. (2009)	Diaries	Asthma	45	39	.17 ^a	.12 ^d	
Jefferson (2005)	Diary	Mood, weight	21	29	3.82***b	09^{de}	
Jennings et al. (2014)	Website	PA	77	77	3.79***b	.06 ^{de}	
Jurgens et al. (2013)	Diary	Heart failure	48	51	.77***a	.13°	
Kempf et al. (2013)	Diary	Diabetes	62	60	2.75***b	.43*de	
Kim et al. (2012)	Website	Weight, BG	19	23	3.73***b	.29 ^d	
King et al. (2008)	PDA	PA	19	18	3.34***b	.71*c	
Kirwan et al. (2013)	Diary	Diabetes	32	36	.43ª	3.78***	
Kobulnicky (2002)	Diary	Effects of chemotherapy	42	29	3.95***b	$.05^{d}$	
Kraschnewski et al. (2011)	Website	Weight, diet, PA	43	45	2.16***b	.28 ^d	
Kristal et al. (2000)	Diary	Diet	601	604	2.87***b	.21***	
Kroenke et al. (2010)	Phone	Depression	202	203	4.50***b	.54***	
Kwon et al. (2004)	SMBG	BG	51	50	5.23***a	.89***	
Ligibel et al. (2012)	Diary	PA	48	51	2.80***b	.18 ^d	
Linde & Jeffrey (2011)	Diary	Weight, diet, PA	22	26	1.16***a	$.20^{d}$	
Logan et al. (2012)	SMBP	BP	55	55	3.26***b	.38 ^d	
Maljanian et al. (2005)	Diary	Diabetes	181	162	.13 ^a	.15 ^{de}	
Marquez-Contreras et al. (2006)	MEMS	BP	100	100	1.11***a	.24 ^{de}	
Maruyama et al. (2010)	Website	PA	48	39	.61**a	.44*c	
McKinstry et al. (2013)	PDA	BP	182	177	4.17***b	.41**	
McManus et al. (2010)	SMBP	BP	234	246	3.49***b	3.80***	
McMurdo et al. (2010) Comp. 1 ^u	Diary	PA	60	33	4.61***b	1.32***	
McMurdo et al. (2010) Comp. 2 ^v	Diary	PA	53	33	4.50***b	3.31**	
Mehos et al. (2000)	SMBP	BP	18	18	4.00***b	.56 ^d	
Moreland et al. (2006) Comp. 1 ^w	SMBG	BG	50	49	.44*a	.14 ^d	
Moreland et al. (2006) Comp. 2 ^x	SMBG	BG	50	49	07^{a}	.07 ^d	
Morgan et al. (2009)	Website	Weight, PA	24	31	.51 ^b	1.21**	
Muchmore et al. (1994)	SMBG	BG	12	11	3.61***b	1.86***	
Nanchahal et al. (2009)	Pedometer	Weight	48	55	3.24***b	.07 ^d	
Nguyen et al. (2009)	Phone	PA	9	8	.68 ^a	54 ^{de}	
O'Kane et al. (2008)	SMBG	BG	96	88	3.68***b	.09 ^{de}	
Ornes (2006)	Diary	PA	30	29	3.41***b	.73***	
Orsama et al. (2013)	PDA	Blood glucose	24	24	3.02***b	.47 ^d	
Oshima et al. (2013)	PDA	Weight	28	28	1.51***a	.30 ^{de}	
Pellegrini et al. (2012)	Website	Weight, diet, PA	17	13	.29 ^a	.13 ^d .07 ^d	
Petersen et al. (2012)	Pedometer	PA	192	173	3.87***b 3.37***b	04 ^{de}	
Petrella et al. (2014)	Phone	PA Waight diet DA	67	60	.28*a	04	
Phelan et al. (2014)	Phone	Weight, diet, PA	128	133 146	.28 47***a	.40**	
Piette et al. (2011) Polonsky et al. (2011)	Diary SMBG	Physical activity BG	145 188	187	47 37***a	.33**	
Polzien et al. (2007)	Diary	Weight, diet, PA	16	16	57 .58 ^a	.07 ^d	
Proudfoot et al. (2013)	Website	Depression	126	185	1.14***b	.24*d	
Duinn et al. (2008)	Log Book	Diabetes	13	13	4.26***a	.72°	
Ralston et al. (2014)	Diary/Survey	BP	186	197	.29**a	29**	
Raynor et al. (2012)	Diary	Weight	94	96	.00a	.42**	
Richardson et al. (2010)	Website	PA	254	70	.44**a	.16 ^d	
Rosal et al. (2011)	SMBG	BG	124	128	.58***a	.19 ^d	
Rosal et al. (2005)	SMBG	BG	15	10	.81a	1.04*d	
Rote (2013)	Website	PA	27	26	.41 ^a	1.34**	
Runyan et al. (2013)	Phone	Time management	41	20	2.70***b	.68*c	
amuel-Hodge et al. (2009)	Diary	Weight	64	62	3.64***b	.38*d	
engpiel et al. (2010)	PDA	Lung function	28	28	.30 ^a	.23°	
seto et al. (2012)	Phone	Heart function	44	50	3.82***b	.05 ^{de}	
hapiro et al. (2012)	Phone	Weight, PA	64	79	3.17***b	.19 ^d	
Sheldon (1996)	Diary	Diet	8	6	1.55*a	.45 ^{de}	
Sherwood et al. (2013)	Diary/Survey	Weight	178	186	.45***a	.16 ^d	
Smith et al. (1997)	Diary	Weight, diet, BG	6	10	1.29*a	.65 ^d	
Spence et al. (2009)	Log sheets	Physical activity	16	16	3.52***b	1.07**	
Steinberg et al. (2013)	Phone	Weight, diet, PA	45	44	3.82***a	1.60**	
Suffoletto et al. (2012)	Phone	Antibiotic adherence	72	72	3.31***b 4.06***b	.27°	
Suffoletto et al. (2013)	Phone	Symptom assessment	14	22	4 OC***b	.38 ^d	

Table 2 (continued)

	Progress monitoring				Effect size (d)	
Study	method	Focal behavior/outcome	$N_{ m E}$	$N_{\rm C}$	PM	GA
Sugden et al. (2008)	Diary	PA	27	18	.88**a	04 ^d
Talbot et al. (2003)	Pedometer	PA	17	17	3.55***b	.29 ^{de}
Tan et al. (2011)	SMBG	BG	82	82	14.46***a	.49**c
Tate et al. (2001)	Website	Weight	33	32	1.09***a	.65**d
Thorndike et al. (2012)	Website	Weight	145	130	3.36***b	.16 ^d
Turner-McGrievy & Tate (2011)	Phone	Weight	42	45	.22ª	$.05^{d}$
Van der Meer et al. (2009)	Website	Asthma	91	92	2.46***b	3.80***d
Wang et al. (2012)	PDA	Weight	59	60	.29 ^a	.46*d
Webber et al. (2008)	Diary	Weight	33	33	.03ª	.31 ^d
Wing et al. (2006) Comp. 1 ^y	Phone	Weight	103	49	3.82***b	.37 ^d
Wing et al. (2006) Comp. 2 ^z	Website	Weight	100	49	3.75***b	$.04^{d}$
Wing et al. (2010)	Website	Weight	74	76	.16 ^a	.61 ^d
Wing et al. (1996) Study 1	Diary	Weight	23	27	3.51***b	.44*d
Young, Medic, & Starkes (2009)	Swim log	PA	15	11	71 ^a	1.00***de

Note. $N_{\rm E}=$ number of participants in treatment group; $N_{\rm C}=$ number of participants in comparison group; Comp. = comparison; PM = progress monitoring; GA = goal attainment; Monitor BG = monitoring of blood glucose; Monitor BP = monitoring of blood pressure; PA = physical activity; BG = blood glucose; BP = blood pressure; PDA = personal digital assistant; MEMS = medication event monitoring system (a product developed by the Aardex Group); Physiol. = physiological measure(s) (e.g., cholesterol, HDL).

^a Effect size calculated by comparing the frequency of progress monitoring in the treatment group and comparison conditions. ^b Effect size calculated by comparing the frequency of progress monitoring in the treatment group to zero (i.e., studies where the frequency of progress monitoring was not reported for the comparison condition). c Effect size calculated using follow-up measures. d Effect size calculated using change scores from baseline. e Effect size calculated by converting a follow-up measure to change score. FComparison 1 from Allen et al. (2013): Intensive counseling + smartphone vs. intensive counseling. ^g Comparison 2 from Allen et al. (2013): Less intensive counseling + smartphone vs. intensive counseling. ^h Comparison 3 from Allen et al. (2013): Smartphone vs. intensive counseling. i Comparison 1 from Carter et al. (2013): Smartphone vs. diary. j Comparison 2 from Carter et al. (2013): Website vs. diary. k Comparison 1 from Coughlin et al. (2013): Personal contact vs. self-directed. Comparison 2 from Coughlin et al. (2013): Interactive technology vs. self-directed.

^m Comparison 1 from D'Eramo (1987): Diabetes skills instruction + 11 week diabetes education vs. skills instruction. "Comparison 2 from D'Eramo (1987): Diabetes skills instruction + 11 week diabetes education + follow-up counseling vs. skills instruction. Ocomparison 1 from Dennison et al. (2014): Power + coaching vs. control. Pomparison 2 from Dennison et al. (2014): Power only vs. control. ^q Comparison 1 from Farmer et al. (2007): Less intensive blood glucose monitoring vs. control. ^r Comparison 2 from Farmer et al. (2007): More intensive blood glucose monitoring vs. control. S Comparison 1 from Hellerstedt and Jeffrey (1997): Weight focused phone group vs. minimal ^t Comparison 2 from Hellerstedt and Jeffrey (1997): Behavior focused phone group vs. minimal contact. ^u Comparison 1 from McMurdo et al. (2010): Behavior change + pedometer vs. usual care. Comparison 2 from McMurdo et al. (2010): Behavior change vs. usual care. from Moreland et al. (2006): Blood glucose monitoring + manual vs. usual care. * Comparison 2 from Moreland et al. (2006): Blood glucose monitoring vs. usual care. Y Comparison 1 from Wing et al. (2006): Face to face vs. newsletter control. Comparison 2 from Wing et al. (2006): Internet vs. newsletter control.

ported to at least one other person); (c) whether the information obtained from monitoring was physically recorded or not; (d) the nature of the reference value against which the information derived from monitoring was compared (e.g., past performance, a desired target, or others' performance); (e) whether participants were prompted to monitor their rate of progress or their distance from the reference value; (f) whether monitoring was active or passive; (g) the method used to promote progress monitoring (e.g., diary, personal digital assistant, pedometer); (h) the source of the intervention (i.e., health professionals, researchers/study interventionists, or a mixed team); and (i) the duration of the intervention (in days).

We also coded whether the interventions included any BCTs in addition to progress monitoring. We coded for the presence versus absence of eight BCTs identified by Michie et al. (2009) using the definitions provided by Michie et al. (2013): (a) goal setting (behavior); (b) goal setting (outcome); (c) review of behavioral goals; (d) review of outcome goals; (e) action planning; (f) prompt identification of a discrepancy between current behavior and goal; (g) feedback on behavior (immediate vs. delayed); and (h) feedback on outcomes (immediate vs. delayed). Immediate feedback was defined as that provided immediately following the performance of a behavior. Where there was a gap between the behavior

and the feedback, the feedback was defined as delayed (e.g., participants posted information on their dietary behaviors to which a dietitian returned handwritten feedback). Only BCTs that differed between the treatment and control conditions (and so could account for differences between the conditions) were coded.

All of the studies were coded by the first and third authors. There was a high level of agreement (for categorical characteristics, median $\kappa = 0.95$, range = 0.48 to 1.00; for continuous characteristics, median r = .99, range = 0.94 to 1.00) and disagreements were resolved jointly by discussion.

Computing effect sizes. Effect sizes (representing the effect of interventions on the frequency of progress monitoring and behavior and/or outcomes) were calculated as the standardized mean difference between the treatment and comparison conditions divided by their pooled standard deviation (Hedges & Olkin, 1985). Whenever possible, effect sizes were calculated using the means and standard deviations. However, if the means and standard deviations were not reported, then the metric that was available (e.g., *F* ratio, chi-square) was converted to an effect size. When effect sizes could not be computed precisely on the basis of information in the report or correspondence with authors (10 effects on progress monitoring, 7%; 13 effects on goal attainment, 9%), then we estimated values based on the significance levels

reported. For example, if the effect was nonsignificant, then we assumed zero difference (d = 0.00). If the effect was significant at p < .05, then we used the smallest value of d (given the sample size) that was significant at this level of alpha.⁴

When multiple intervention conditions used the same method to promote progress monitoring, and there were no differences in the frequency of progress monitoring between the conditions, the conditions were combined and compared to relevant comparison condition(s) (three studies or 2%, e.g., Nanchahal et al., 2009). Where there were multiple intervention conditions that used the same method to promote progress monitoring, but differed in the frequency of progress monitoring (10 studies or 7%, e.g., Hellerstedt & Jeffery, 1997), the intervention conditions were treated as separate tests and the sample size for the comparison condition was divided by the number of intervention conditions (as recommended by Higgins & Green, 2011). When there were multiple comparison conditions (e.g., in Andrews et al., 2011, either usual care or the intervention without a pedometer could be treated as the comparison condition), we selected the comparison condition that most closely matched the treatment condition, in an effort to isolate the effect of progress monitoring (six studies or 4%). If studies did not clearly define which conditions were the treatment versus control (e.g., Pellegrini, Verba, Otto, Helsel, Davis, & Jakicic, 2012, compared standard behavioral weight loss, a technology-based system, and a combined intervention), we prioritized conditions for which there was information on the frequency of progress monitoring, and treated the condition that reported the most frequent progress monitoring as the treatment condition, and the condition that reported the least frequent progress monitoring as the comparison condition (seven studies or 5%). This strategy was designed to maximize our ability to test the effect of changes in the frequency of progress monitoring on goal attainment.

When there were multiple measures of behavior and/or outcomes, effect sizes were computed separately for each measure and then meta-analyzed in their own right before inclusion in the main dataset. Where studies reported baseline and follow-up measures of behavior or outcomes, we computed effect sizes based on change scores (83 studies or 60%). If change scores were not reported (45 studies or 33%), then follow-up scores were converted to change scores, using the method described by Higgins and Green (2008).

Meta-Analytic Strategy

Effect size computations were undertaken using STATA version 11 and the revised *metan* command (StataCorp, 2009). This provided effect sizes, weighted by sample size, with a 95% confidence interval, and an estimate of heterogeneity. A random effects model was employed as we expected that effect sizes from the primary studies were likely to be too complex to be accurately captured by a few study factors (Cooper, 1986). Three studies used cluster randomization and effect sizes were corrected using the procedures described by Higgins and Green (2011).⁵ Outlying effect sizes (defined as effect sizes that were three standard deviations larger or smaller than the mean) were winsorized and replaced with the next most extreme value (Dixon, 1960; Tukey, 1962). Following Cohen's (1992) recommendations, d = 0.20 was taken to represent a "small" effect size; d = 0.50 a "medium" effect size; and d = 0.50

0.80 a "large" effect size and we used these qualitative indexes to interpret the findings.

Results

Effect of the Interventions on Frequency of Progress Monitoring and Goal Attainment

We first computed the effect size for the difference in the frequency of progress monitoring between the treatment and control conditions following the intervention (see Figure 2). The sample-weighted average effect size was $d_+ = 1.98$ with a 95% confidence interval from 1.72 to 2.24, based on 138 studies and a total sample size of 19,951. This indicates that the interventions had, on average, a (very) large effect on the frequency of progress monitoring according to Cohen's (1992) criteria. Our sample of studies, therefore, is suitable for testing whether progress monitoring promotes rates of behavioral performance and goal attainment. There was, however, significant heterogeneity in effect sizes across the primary studies, Q(137) = 7490.15, p < .001, and it is worth noting that interventions had a larger effect on the frequency of progress monitoring when the comparison condition involved no monitoring ($d_{+} = 3.34$) than when the comparison condition involved some progress monitoring ($d_{+} = 0.68$), Q(1) = 5252.05, p < .001 (see Table 3).

Next, we computed the average effect of the interventions on goal attainment (see Figure 3). The sample-weighted average effect size was $d_+=0.40$ with a 95% confidence interval from

⁴ To examine the impact of these estimation procedures, we compared the effect sizes for progress monitoring and goal attainment when estimated values were included versus excluded from respective computations. Findings showed that the effect size for goal attainment did not differ when effect sizes based on estimated values were included ($d_{+} = 0.40$) versus excluded ($d_+ = 0.40$), Q(1) = 0.00, p = .96. However, the effect size for progress monitoring was slightly smaller when effect sizes based on estimated values were included ($d_{+} = 1.98$) versus excluded ($d_{+} = 2.06$), Q(1) = 10.74, p < .01. This is not surprising as the estimation procedures are conservative in assuming the smallest possible effect size that would produce a given significance value and that the effect size is zero when the effect is reported as nonsignificant. However, the fact that estimation procedures were used to compute a relatively small proportion of the effect sizes (7% of the effect sizes for progress monitoring, 9% for goal attainment) and the difference in the sample-weighted effect sizes for progress monitoring is small suggests that these procedures did not unduly influence our findings.

 $^{^5}$ Effect sizes for the three studies employing cluster randomization were adjusted using the design effect equation of: 1 + (M - 1 - ICC), where M and ICC refer to the average cluster size and interclass correlation coefficient, respectively. In the absence of an ICC, it was estimated to be 0.05. The design effect was then used to calculate the corrected sample size for the treatment and control conditions (Higgins & Green, 2011). In order to check that the inclusion of studies with cluster-randomized designs did not bias effect sizes, we also conducted a sensitivity analysis removing studies where the unit of analysis was the group. The effect sizes did not differ significantly when studies with cluster randomized designs were included ($d_+ = 1.98$ and 0.40 for effects on progress monitoring and goal attainment, respectively) versus excluded ($d_+ = 1.96$ and 0.40, respectively), Q(1) = 0.33 and 0.02, p = .57 and 0.89.

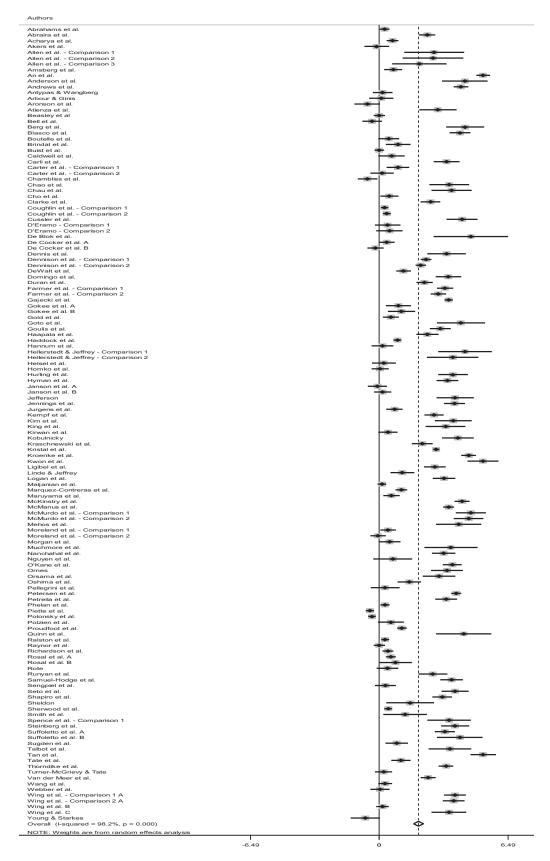


Figure 2. Forest plot showing the effect of interventions on the frequency of progress monitoring.

Table 3
Categorical Moderators of the Effect of Interventions on Progress Monitoring and Goal Attainment

			Progress monit	toring		Goal attainment					
Moderator	\overline{N}	k	Q	95% CI	d_+	N	k	Q	95% CI	d_+	
				Focus of PM	a						
Monitor behavior Monitor outcomes	12,624 12,390	78 83	4,510.44*** 4,433.71***	[1.84, 2.54] [2.00, 2.66]	2.19 2.33	11,461 11,360	78 83	383.73*** 571.64***	[.33, .52] [.31, .52]	.43 .42	
			Pub	lic vs. private me	onitoring						
Public monitoring	218	3	71.16***	[.18, 4.76]	2.47 _a	214	3	11.35**	[16, 1.26]	.55 _a	
Private (reported) Private (not reported)	13,417 3,251	95 14	1,359.49*** 973.15*** 1,039.30***	[2.17, 2.85] [.40, 1.78]	2.51 _a 1.09 _b	12,155 3,177	95 14	665.24*** 42.77*** 49.86***	[.37, .58] [.05, .33]	.47 _a .19 _b	
			Recorde	d vs. not recorde	d monitori	ng					
Recorded Not recorded	16,931 3,020	106 32	6,362.60*** 295.99*** 1,784.65***	[2.08, 2.70] [.36, .85]	2.39 _a .60 _b	15,589 2,809	106 32	748.26*** 86.48*** 12.71***	[.34, .53] [.15, .42]	.43 _a .29 _b	
				Reference value	ue						
Past	2,491	12	631.54***	[1.98, 3.79]	2.88 _a	2,019	12	68.15***	[.20, .66]	.43	
Desired (future) target Others	5,740 479	44 2	1,874.19***	[1.87, 2.80]	$2.33_{\rm b}^{\rm n}$	5,480 176	44 2	333.38***	[.25, .58]	.41	
Others	477	2	67.70***			170	2	.14			
			M	onitor rate vs. di	istance						
Monitor rate of progress	293	3	91.89***	[18, 3.85]	1.84 _b	286	3	2.85	[.10, .68]	.39	
Monitor distance from goal	8,593	44	3,017.50***	[1.72, 2.67]	$2.20_{\rm b}$	8,172	44	449.23***	[.29, .59]	.44	
			6.68**					.19			
			Pass	sive vs. active me	onitoring						
Passive monitoring	2,063	13	436.12*** 6,612.62***	[1.35, 2.71]	2.03 _b	1,426	13	18.90 787.97***	[.24, .54]	.39	
Active monitoring	17,462	111	24.90***	[2.02, 2.62]	2.32 _a	16,105	111	.49	[.34, .52]	.43	
			Met	hod used to pror	note PM						
BP monitor	1,126	5	5.95	[3.07, 3.56]	3.31 _a	1,074	5	136.40***	[18, 1.45]	.64 _a	
BG monitor Website	1,886 5,576	15 30	737.08*** 1,632.30***	[.90, 2.50] [1.40, 2.40]	1.70 _e 1.90 _d	1,726 4,787	15 30	88.15*** 185.10***	[.34, .86] [.31, .63]	.60 _a .47 _b	
Written diary	5,815	46	1,964.24***	[1.11, 1.92]	$1.51_{\rm f}^{\rm a}$	5,626	46	183.01***	[.29, .54]	$.42_{\rm b}$	
Phone	2,934	24	873.23***	[1.99, 3.34]	2.67 _c	2,775	23	102.07***	[.06, .43]	.25 _c	
PDA Pedometer	1,156 1,258	12 5	449.60*** 248.60***	[.98, 2.93] [1.52, 4.52]	$1.96_{\rm d}$ $3.02_{\rm b}$	1,140 1,070	12 5	21.70* 1.36	[.02, .39] [10, .14]	.21 _c	
MEMS	200	1		[1.52, 4.52]	$3.02_{\rm b}$	1,070	3	200	1	.02 _d	
			826.86***					102.38***			
				urce of the Inter							
Health professionals Researchers	3,944 6,215	32 42	1,827.89*** 2,515.50***	[1.67, 2.96] [1.13, 2.13]	2.31 _a 1.63 _c	3,800 5,864	32 42	137.85*** 121.52***	[.22, .52] [.25, .46]	.37 .35 _b	
Mixed team	1,790	16	567.26***	[1.13, 2.13]	1.03 _c 1.97 _b	1,662	16	64.02***	[.22, .66]	.33 _ь .44	
Not face-to-face	8,002	48	2,341.74*** 213.40***	[1.65, 2.46]	2.06 _b	7,072	48	509.45*** 7.13	[.27, .61]	.54 _a	
			Focal	behavior or targe	et outcome	:					
Depression	832	3	226.75***	[.56, 4.91]	2.74 _a	658	3	18.21***	[.15, 1.16]	.66 _a	
Blood pressure Asthma management	1,615 700	6 5	590.07*** 189.69***	[1.21, 4.19] [.05, 2.59]	2.70 _a 1.32 _d	1,563 657	6 5	148.48*** 69.36***	[.03, 1.23] [14, 1.34]	.63 _a	
Physical activity	2,808	25	1,312.18***	[1.28, 2.75]	2.02 _b	2,347	25	142.85***	[.37, .82]	.59 _a	
Blood glucose	3,385	24	1,426.23***	[1.27, 2.61]	1.94 _b	3,378	24	145.91***	[.32, .70]	.51.	
Weight	6,255	50	1,549.38***	[1.32, 2.00]	1.66 _c	5,487	50	138.27***	[.20, .40]	.30 _b	
Diet Heart care/cholesterol	1,446 757	6 10	331.15*** 251.03***	[.42, 3.01] [1.75, 3.94]	1.71 _c 2.85 _a	1,419 757	6 10	5.61 7.36	[.12, .34] [00, .28]	.23 _b	
Use of healthcare systems	363	3	59.85***	[1.08, 4.23]	$\frac{2.65_{\rm a}}{2.66_{\rm a}}$	347	3	3.77	[29, .30]	.01 _b	
Alcohol	830	1				830	1		_		
Smoking cessation Prophylaxis use	517 253	1 1				517 253	1 1				
110phytaxis use	433	1				433	1				

Table 3 (continued)

			Progress monit	toring		Goal attainment					
Moderator	N	k	Q	95% CI	d_+	N	k	Q	95% CI	d_+	
Sun protection Time management	91 61	1 1				86 61	1 1				
Medication adherence	38	1	452.48***			38	1	114.43***			
				Measure							
Objective	10,667	79	3,831.55***	[1.96, 2.67]	2.31 _a	10,867	80	547.54***	[.33, .55]	.44 _a	
Self-report Combination	9,203	58	3,328.98***	[1.12, 1.88]	$1.50_{\rm b}$	4,658 2,873	24 34	116.90** 158.80***	[.19, .50] [.17, .52]	.34 _b	
Combination			564.86***			2,873	34	10.33**	[.17, .32]	.34 _b	
			Natur	e of the compari	son group						
No monitoring	10,864	67	968.41***	[3.10, 3.57]	3.34_{a}	9,883	67	598.04***	[.28, .55]	.42	
Some monitoring	9,087	71	1,077.50*** 5,252.05***	[.50, .86]	.68 _b	8,565	71	239.73*** 1.62	[.29, .47]	.38	
				Study quality	7						
Participant blinding											
Blind	2,159	14	876.54***	[.72, 2.44]	1.58 _b	1,911	14	38.85***	[.14, .49]	.32 _b	
Not blind	8,154	34	2,684.96*** 360.58***	[2.12, 3.24]	$2.68_{\rm a}$	7,285	34	479.14*** 17.37***	[.34, .73]	.53 _a	
Experimenter blinding											
Blind	6,616	44	2,808.16***	[1.43, 2.41]	1.92 _b	6,027	44	164.89***	[.26, .48]	.37	
Not blind	7,449	33	2,564.17*** 202.39***	[1.97, 3.09]	2.53 _a	6,864	33	401.73*** 1.39	[.23, .60]	.41	
Randomization success											
Successful	12,340	88	4,464.83***	[1.62, 2.28]	1.95 _b	11,229	88	286.77***	[.25, .40]	.33 _c	
US + not controlled	2,591	18	1,000.74***	[1.98, 3.61]	$2.80_{\rm a}$	2,513	18	140.53***	[.23, .73]	.48 _b	
US + controlled Not assessed	2,276 1,725	16 11	784.73*** 648.59***	[1.22, 2.69]	1.95 _b	2,007 1,664	16 11	163.55*** 183.54***	[.29, .94]	.62 _a	
Not assessed	1,723	11	252.31***	[.61, 2.68]	1.65 _c	1,004	11	46.03***	[.04, .98]	.51 _{ab}	
Type of randomization											
Individual	9,653	88	3,971.82***	[1.63, 2.31]	1.97_{c}	9,003	88	403.54***	[.28, .48]	.38 _b	
Cluster	417	3	124.60***	[.19, 4.92]	2.56_{a}	306	3	3.11	[12, .54]	.21 _c	
Stratified	375	1	1.00.02***	F 01 4 401	2.22	291	1	5.25	5 22 613	10	
Minimization	466	3 39	168.03***	[91, 4.42]	2.22 _b	466	3 39	5.37 413.29***	[23, .61]	.19 _c	
Combined	8,067	39	2,512.03*** 25.80***	[1.58, 2.50]	2.04_{c}	7,357	39	413.29 17.79***	[.31, .64]	.47 _a	
Quality of randomization			23.00					17.77			
High ^b	5,429	35	2,128.99***	[1.40, 2.44]	$1.92_{\rm b}$	5,184	35	133.76***	[.23, .47]	$.35_{\rm b}$	
Medium ^c	11,567	73	4,057.69***	[1.73, 2.46]	$2.09_{\rm a}^{\circ}$	10,379	73	562.79***	[.30, .54]	$.42_{\rm a}$	
Low ^d	2,955	30	1,055.83*** 54.96***	[1.21, 2.30]	1.75 _c	2,835	30	137.61*** 4.29	[.21, .58]	.40	
				Type of particip	ant						
General public	3,420	14	1,136.43***	[1.32, 3.08]	$2.20_{\rm b}$	2,969	14	103.82***	[.27, .76]	.52 _a	
Specific samples	14,780	114	5,040.47***	[1.64, 2.17]	1.91 _c	13,688	114	616.01***	[.30, .47]	.39 _b	
Diabetes	4,026	30	1,759.84***	[1.26, 2.46]	1.86 ^e	4,038	30	152.14***	[.32, .63]	.48e	
Overweight	5,406	47	1,304.96***	[1.24, 1.93]	1.59 ^e	4,724	47	145.41***	[.22, .45]	.33e	
Psychological illness	467	3	43.35***	[1.02, 3.68]	2.18 ^e	446	3	18.51***	[12, 1.33]	.60e	
Other conditions	4,881	34 10	1,846.29*** 475.50***	[1.78, 2.89]	2.34 ^e	4,480	34 10	311.73***	[.16, .55]	.35 ^e .41	
University students	1,751	10	475.50 88.41***	[1.20, 3.65]	2.42_{a}	1,741	10	77.83*** 10.15**	[.06, .77]	.41	

Note. Effect sizes with different subscripts (within each moderator) differ significantly (p < .05). CI = confidence interval; PM = progress monitoring; BCT = behavior change technique; BP = blood pressure; BG = blood glucose; PDA = personal digital assistant; MEMs = medication event monitoring

^a Levels of the moderator were not compared as categories are not mutually exclusive (i.e., interventions could prompt participants to monitor their behavior and the outcomes of their behavior, see, for example, Farmer et al., 2007). ^b Truly randomized (and method described) and experimenter unlikely to know condition or described as randomized and double blinded (but method not described) and no significant differences in relevant pretest measures. Candomized, but method not described and experimenter blinded or randomization described but it is possible that the experimenter may have known the condition. d Randomized, but method not described and experimenter was not blinded to condition. e Effect sizes for different specific samples were not statistically compared. * p < .05. ** p < .01. *** p < .001.

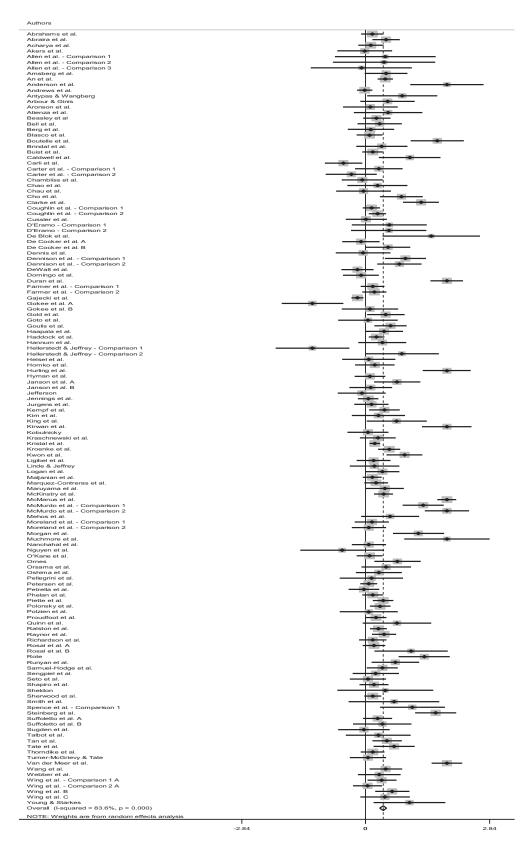


Figure 3. Forest plot showing the effect of the interventions on goal attainment.

0.32 to 0.48 (k=138; N=18,398). Effect sizes were heterogeneous, Q(137)=837.77, p<.001. The sample-weighted average effect of the interventions on studies that only measured behavior was $d_+=0.37$ (k=35, N=5,518, 95% CI [0.25, 0.49]), and among those that focused on outcomes was $d_+=0.44$ (k=86, N=10,593, 95% CI [0.33, 0.55]). There was significant variability in effect sizes in both cases, Q(34)=116.77, p<.001 and Q(85)=581.76, p<.001, respectively. In summary, interventions that engendered large-sized changes in the frequency of progress monitoring, on average, led to small-to-medium-sized changes in goal attainment.

To check this conclusion, we conducted a mediation analysis using data from the 21 studies (N = 1,995) where the correlation between the frequency of progress monitoring and goal attainment could be retrieved.^{6,7} In line with Kenny, Kashy, and Bolger's (1998) recommendations, four multiple regressions were conducted to establish mediation (d values were converted to effect size r for this purpose, and the sample-weighted average correlations between intervention, frequency of progress monitoring, and goal attainment were used in the matrix input function for multiple regression). Regression analyses showed that intervention (the independent variable) predicted both changes in goal attainment (the dependent variable) and changes in the frequency of progress monitoring (the proposed mediator; see Figure 4). Changes in the frequency of progress monitoring also predicted changes in goal attainment. Most important, however, changes in the frequency of progress monitoring attenuated the effect of the interventions on goal attainment in a simultaneous regression analysis. This conclusion was confirmed by a significant value on Kenny et al.'s (1998) modification of the Sobel (1982) test (Z = 13.09, p <.001), which shows that changes in the frequency of progress monitoring significantly reduced the association between interventions and goal attainment.

Tests for Potential Bias

Three analyses tested for publication and small sample bias. First, we compared effect sizes for published ($k=129,\,93\%$) versus unpublished studies ($k=9,\,7\%$). No significant difference in effect sizes was observed for the frequency of progress monitoring ($d_+=1.99$ vs. 1.86, for published and unpublished studies, respectively) or goal attainment ($d_+=0.40$ vs. 0.42, respectively) suggesting a lack of publication bias. Second, we computed Egger's regression (Egger, Davey Smith, Schneider, & Minder, 1997) to test for asymmetry in the distribution of effect sizes. The

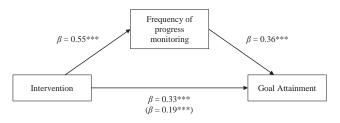


Figure 4. Mediation of the effect of interventions on goal attainment by changes in the frequency of progress monitoring. Note: The value in parentheses represents the effect of interventions on goal attainment, controlling for changes in the frequency of progress monitoring. **** p < .001.

regression coefficients were significant for progress monitoring (p < .001) and goal attainment (p < .01). We therefore used Duval and Tweedie's (2000) trim and fill analysis to estimate adjusted effect sizes. The trim and fill analysis imputed 37 and 31 additional effect sizes and produced adjusted estimates of $d_{+} = 1.16$ (95% CI [0.89, 1.44]) and $d_{+} = 0.19$ (95% CI [0.10, 0.28]) for the frequency of progress monitoring and goal attainment, respectively. Peters, Sutton, Jones, Abrams and Rushton (2007) pointed out that "[w]hen there is large between-study heterogeneity the trim and fill method can underestimate the true positive effect when there is no publication bias" (p. 4544). Both of these conditions were met in the present data. Our interpretation, therefore, is that (a) The influence of publication bias in the current meta-analysis is modest rather than severe (Rothstein, Sutton, & Borenstein, 2005); and (b) the magnitude of effects on frequency of progress monitoring and goal attainment can be deemed large and small-to-medium, respectively. This interpretation is also supported by findings from tests for small sample bias. Coyne, Thombs, and Hagedoorn (2010) recommended that researchers compute effect sizes separately for studies that have at least 55% power to detect a medium-sized effect (i.e., $n \ge 35$ per condition). Seventy studies in the present review (51%) met this criterion. The effect sizes among these, adequately powered, interventions was $d_{+} = 2.05$ for frequency of progress monitoring and $d_{+} = 0.33$ for goal attainment.

⁷ For the purposes of this analysis we recomputed the effect size for goal attainment using only the measures for which the primary studies reported the correlation between the frequency of progress monitoring and goal attainment. For example, Cussler et al. (2008) reported the effect of their intervention on two behaviors (energy expenditure and energy intake) and five outcomes (weight, BMI, percentage body fat, total body fat, and fat-free mass). However, Cussler et al. (2008) only reported the correlation between the frequency of progress monitoring and three of these measures of goal attainment (weight, energy expenditure, and energy intake). For the purposes of the mediation analyses, we therefore recomputed the effect of this intervention on the three measures of goal attainment for which correlations were reported.

⁶ The 20 studies used in the mediation analysis were Akers, Cornett, Savla, Davy, and Davy (2012); Boutelle, Kirschenbaum, Baker, and Mitchell (1999); Chambliss et al. (2011); Cussler et al. (2008); Duran et al. (2010); Gokee LaRose, Gorin, and Wing (2009); Hellerstedt and Jeffery (1997, behavior-focused phone group), Helsel et al. (2007); Kempf, Tankova, and Martin (2013); Kraschnewski et al. (2011); Morgan et al. (2009); Nguyen, Gill, Wolpin, Steele, and Benditt (2009); Pellegrini et al. (2012); Runyan, Steenbergh, Bainbridge, Daugherty, Oke, and Fry (2013); Samuel-Hodge et al. (2009); Tate et al. (2001); Tan, Maganee, Chee, Lee, and Tan (2011); Wang, Sereika, Chasens, Ewing, Matthews, and Burke (2012); Webber, Tate, Ward, and Bowling (2010), and Wing, Crane, Thomas, Kumar, and Weinberg (2010). These 20 studies did not differ significantly from excluded studies in terms of their reported effect on goal attainment ($d_+ = 0.44$ and 0.39, respectively), Q(1) = 0.71, p = .40, but did tend to report smaller effects on the frequency of progress monitoring $(d_{+} = 1.51)$ than excluded studies $(d_{+} = 2.06)$, Q(1) = 83.47, p < .001. A potential explanation of these differences is that studies may have been more likely to report the correlation between progress monitoring and goal attainment (and therefore could be included in the mediation analysis) if participants in the comparison condition were also asked to monitor their progress—a methodological feature that led to smaller effect sizes for progress monitoring.

Does Behavior Change Mediate the Impact of Progress Monitoring on Outcomes?

Next, we investigated whether changes in behavior mediated the effect of interventions designed to promote progress monitoring on outcomes (e.g., whether interventions improved dietary and exercise behavior which, in turn, explained weight loss). Mediation analyses were undertaken using data from the six studies (N =473) where the correlation between changes in behavior and changes in outcomes could be retrieved.⁸ Intervention (the independent variable) predicted changes in outcomes (the dependent variable), and in behavior (the proposed mediator; see Figure 5). Changes in behavior also predicted changes in outcomes. Most important, however, simultaneous regression analysis showed that changes in behavior attenuated the effect of intervention on outcomes. This conclusion was confirmed by a significant value on Kenny et al.'s (1998) modification of the Sobel (1982) test (Z =3.54, p < .01). Thus, changes in behavior mediated the relationship between interventions and outcomes.

Moderators of Intervention Effects on Progress Monitoring and Goal Attainment

The effects of the interventions on the frequency of progress monitoring and goal attainment were heterogeneous, which encourages the search for moderator variables. The sample-weighted effect size (d_+) and homogeneity statistic (Q) were therefore calculated separately for each level of the moderator, and Schwarzer's (1988) META program was used to test whether effect sizes differed significantly (see Table 3). The impact of continuous moderators (i.e., duration of the intervention) on effect sizes was examined using metaregression (via the *metareg* command in STATA, see Table 4).

Intervention characteristics. We began by examining moderation by intervention characteristics. Several dimensions of progress monitoring influenced the frequency with which participants monitored their progress and the effects of so doing on goal attainment. Below, we focus on the effects on goal attainment, but the effects on the frequency of progress monitoring were broadly similar (see Table 3). The focus of progress monitoring (behavior vs. outcomes) did not appear to influence effect sizes for goal attainment (see Table 3). However, we observed the predicted "matching effect," such that monitoring behavior had a large, reliable effect on behavior $(d_+ = 0.79, 95\% \text{ CI } [0.50, 1.07], k = 17, N = 2,565)$, but no reliable effect on outcomes $(d_+ = 0.14, 95\% \text{ CI } [-0.18, 0.46], k = 8, N = 1,175), Q for comparison =$




Figure 5. Mediation of the effect of Interventions on outcomes by changes in behavior. Note: The value in parentheses represents the effect of interventions on outcomes, controlling for changes in behavior. **** p < .001.

82.91, p < .001. In contrast, monitoring outcomes had a medium-to-large, reliable effect on outcomes ($d_+ = 0.62$, 95% CI [0.26, 0.98], k = 30, N = 4,199), but did not reliably affect behavior ($d_+ = 0.17$, 95% CI [-0.01, 0.36], k = 4, N = 975), Q for comparison = 39.59, p < .001.

Prompting participants to monitor their progress in public or to report the information that they obtained via monitoring had larger effects on goal attainment ($d_+ = 0.55$ and 0.47, respectively) than did monitoring in private ($d_{+} = 0.19$), Q(1) = 6.17 and 48.91, respectively, p < .05 and < .001. Physically recording the information derived from monitoring led to larger effects on goal attainment ($d_+ = 0.43$) compared with not recording this information $(d_+ = 0.29)$, Q(1) = 12.71, p < .001), and this was also the case when goal attainment was measured objectively (d_{+} = 0.57 vs. 0.23). The nature of the reference value did not influence effect sizes. Comparing the current state to a desired (future) target had comparable effects on goal attainment ($d_{+} = 0.41$) as comparing the current state with a reference value in the past (d_{+} 0.43), Q(1) = 0.14, p = .71. Finally, whether participants monitored their rate of goal progress or distance from the goal, or used passive versus active forms of monitoring, did not influence the impact of monitoring on goal attainment, Q(1) = 0.19 and 0.49 for the two comparisons, respectively.

The method used to promote progress monitoring influenced the frequency with which participants monitored their progress, Q(6) = 826.86, p < .001, and the effect of the interventions on goal attainment, Q(6) = 102.38, p < .001. Interventions that asked participants to monitor their progress using a phone ($d_{+} = 2.67$), blood pressure monitor ($d_{+} = 3.31$), or pedometer ($d_{+} = 3.02$) showed the largest differences in the frequency of progress monitoring (relative to comparison conditions). The largest effects on goal attainment were observed among participants using a blood pressure monitor or blood glucose monitor to assess their goal progress ($d_{+} = 0.64$ and 0.60, respectively). The source of the intervention also significantly influenced the frequency of progress monitoring, Q(3) = 213.40, p < .001, and (marginally) goal attainment, Q(3) = 7.13, p = .07. Pairwise comparisons revealed that interventions that were delivered by health professionals were associated with larger changes in the frequency of progress monitoring $(d_{+} = 2.31)$ than interventions delivered by researchers $(d_{+} = 1.63)$, mixed teams $(d_{+} = 1.97)$, or interventions that were not delivered face-to-face ($d_{+} = 2.06$). For goal attainment, the only significant difference was that interventions delivered by researchers tended to have smaller effects ($d_{+} = 0.35$) than interventions that were not delivered face-to-face ($d_{+} = 0.54$). The

 $^{^8}$ The six studies used in the mediation analysis were Arbour and Martin Ginis (2008); Haapala, Barengo, Biggs, Surakka, and Manninen (2009); Janson, Fahy, Covington, Paul, Gold, and Boushey (2003); Tan et al. (2011); Tate et al. (2001); and Wing et al. (2010). These six studies did not differ significantly from excluded studies in terms of their reported effect on goal attainment ($d_+=0.55$ and 0.39, for included vs. excluded studies, respectively), p=.08, but did tend to report smaller effects on the frequency of progress monitoring ($d_+=1.48$) than excluded studies ($d_+=2.00$), $Q(1)=30.24,\,p<.001$.

⁹ Where studies measured both behavior and outcomes, only the measures relevant to the nature of progress monitoring (i.e., behavioral measures when participants were prompted to monitor their behavior, outcome measures when participants were prompted to monitor outcomes) were included in this analysis.

Table 4
Continuous Moderators of the Effect of Interventions on Progress Monitoring and Goal Attainment

				Progress monitoring				Goal attainment						
Moderator	M	SD	N	k	I^2	β	95% CI	Adj-R ²	N	k	I^2	β	95% CI	Adj-R ²
Age % female Duration ^a	48.00 66.31 178.78	13.44 24.47 163.36	19,951 19,951 19,951	138 138 138	98.18 98.18 98.18	.02 .00 .00	[00, .04] [01, .01] [00, .00]	1.61 73 77	18,398 18,398 18,398	138 138 138	83.48 83.73 83.68	.00 00 00	[01, .01] [00, .00] [00, .00]	82 -1.03 -1.16

Note. CI = confidence interval; Adj = adjusted.

duration of the intervention had no impact on the frequency of progress monitoring, $\beta = 0.00$, t = 0.08, p < .94, or on goal attainment, $\beta = -0.00$, t = -0.15, p = .88 (see Table 4).

The inclusion of additional BCTs—notably, goal setting, highlighting the discrepancy between current behavior and the goal, immediate feedback on behavior, delayed feedback on behavior or outcomes, or action planning—increased the effect of the interventions designed to promote progress monitoring on goal attainment, relative to interventions that did not incorporate these BCTs (see Table 5). Interestingly, providing immediate feedback on behavior alongside progress monitoring engendered larger effects on goal attainment than each of the other types of feedback (p < .05 for all comparisons). Prompting review of behavioral or outcome goals was not associated with a significant increase in the impact of interventions on goal attainment (see Table 5).

Methodological characteristics. Finally, we examined the impact of methodological characteristics on effect sizes. The nature of the focal behavior or target outcome had a significant impact on the effect of interventions on the frequency of progress monitoring, Q(1) = 452.48, p < .001, and goal attainment, Q(1) = 114.43, p < .001. As Table 3 shows, prompting progress monitoring had medium-sized effects on goal attainment among studies focusing on depression ($d_+ = 0.66$), blood pressure ($d_+ = 0.63$), the management of asthma ($d_+ = 0.60$), physical activity ($d_+ = 0.59$), and blood glucose levels ($d_+ = 0.51$), and small effects among studies focusing on weight ($d_+ = 0.30$) and diet ($d_+ = 0.23$). Prompting progress monitoring did not promote goal attainment among studies focusing on heart care behaviors ($d_+ = 0.14$) or the use of health care systems ($d_+ = 0.01$). Effect sizes also differed as a function of the measure of progress monitoring,

Table 5
Effect of Additional Behavior Change Techniques (BCTs) on Goal Attainment

Behavior change technique	N	k	Q	95% CI	d_+
Goal setting—behavior					
Included	6,073	46	215.82***	[.36, .61]	$.48_{a}$
Not included	12,325	92	621.28***	[.25, .46]	.35 _b
Goal setting—outcome					
Included	3,345	22	206.59***	[.30, .78]	$.54_{a}$
Not included	15,053	116	595.94***	[.29, .45]	.37 _b
Review behavioral goals					
Included	4,046	31	130.27***	[.24, .53]	.38
Not included	14,352	107	704.35***	[.31, .50]	.40
Review outcome goals					
Included	1,000	10	20.53*	[.15, .56]	.36
Not included	17,398	128	817.21***	[.32, .49]	.40
Action planning					
Included	5,757	43	445.32***	[.32, .68]	$.50_{a}$
Not included	12,641	95	364.88***	[.27, .42]	.34 _b
Prompt identification of discrepancy					
Included	5,053	45	321.63***	[.28, .61]	.45
Not included	13,345	38	489.64***	[.29, .46]	.38 _b
Feedback on behavior—immediate					
Included	1,316	6	61.10***	[.29, 1.07]	$.68_{\rm a}$
Feedback on behavior—delayed					_
Included	2,420	11	45.28***	[.22, .76]	.49 _a
Feedback on outcome(s) of behavior—immediate					-
Included	2,830	17	104.28***	[.18, .62]	.40
Feedback on outcome(s) of behavior—delayed					
Included	1,632	12	36.89***	[.14, .91]	.52
No feedback	7,392	66	435.60**	[.22, .48]	.35 _b

Note. CI = confidence interval.

a Duration was coded as the number of days over which participants were asked to monitor their progress.

p < .05.

Q(1) = 564.86, p < .001, and goal attainment, Q(1) = 10.33, p < .01. Interventions had larger effects when the frequency of progress monitoring and goal attainment were measured objectively $(d_+ = 2.32 \text{ and } 0.44, \text{ respectively})$ rather than by self-reports $(d_+ = 1.50 \text{ and } 0.34, \text{ respectively})$.

Effect sizes were influenced by indicators of the quality of the primary studies such as the type, success, and quality of randomization procedures, and whether participants and experimenters were blind to condition (see Table 3). In general, and as might be expected, smaller effects tended to be observed in better quality studies. The type of sample also influenced effect sizes for frequency of progress monitoring, Q(2) = 88.41, p < .001, and goal attainment, Q(2) = 10.15, p < .01. Interventions had smaller effects on the frequency of progress monitoring and goal attainment among participants with particular medical conditions ($d_+ = 1.91$ and 0.39) than among the general public ($d_+ = 2.20$ and 0.52). Participants' age or gender was not associated with effect sizes (see Table 4).

Discussion

Control Theory and other frameworks for understanding self-regulation propose that monitoring goal progress is crucial for effective goal striving and promotes goal attainment. Whereas other "core" self-regulatory processes such as goal setting and responding to discrepancies have been the subject of meta-analytic reviews (e.g., De Ridder et al., 2012; Gollwitzer & Sheeran, 2006; Hagger et al., 2010; Locke, Shaw, Saari, & Latham, 1981; McEachan et al., 2011; Ouellette & Wood, 1998; Sheeran, 2002; Webb & Sheeran, 2006), the impact of interventions on the frequency of progress monitoring and rates of goal attainment has not been quantified. As a result, it has been difficult to evaluate the role of progress monitoring in shaping goal attainment. The present review provided this evaluation and observed a large-sized effect of interventions on the frequency of progress monitoring and a small-to-medium-sized effect on goal attainment.

Interventions designed to promote progress monitoring were highly effective at increasing monitoring frequency, and generated an effect size that was more than twice the magnitude of a conventional "large" effect ($d_+=1.98$). This finding raises the question, why were interventions designed to promote progress monitoring so effective? One answer may be "the ostrich problem," or peoples' motivated avoidance of information concerning goal progress (Webb et al., 2013). Webb et al. suggested that relatively few people spontaneously monitor their household energy consumption, check their bank balance, keep track of their food intake, or generally take stock of their current standing relative to their goals (see also Liberman & Dar, 2009). The present findings thus indicate that there is considerable scope for improving monitoring frequency.

Prompting progress monitoring had a small-to-medium-sized effect on rates of goal attainment. Furthermore, changes in frequency of progress monitoring mediated the relationship between interventions and goal attainment. These findings confirm the importance of progress monitoring as a key mechanism by which people strive for goals (Burnette, O'Boyle, VanEpps, Pollack, & Finkel, 2013; Carver & Scheier, 1982; Carver, Johnson, Joormann, & Scheier, 2015; de Bruin et al., 2012; Ford, 1987; Louro et al., 2007; Miller et al., 1960; Powers, 1973; Powers, Clark, & McFar-

land, 1960a, 1960b), and have both conceptual and practical importance. At the conceptual level, the findings suggest that models of behavior that posit a direct relationship between intentions and behavior (e.g., the Theory of Planned Behavior, Protection Motivation Theory) neglect a key volitional process that intervenes between goal setting and goal attainment—namely, monitoring goal progress (for reviews, see Gollwitzer & Sheeran, 2006; Sheeran et al., 2005; Sheeran & Webb, 2011). It is notable that progress monitoring had an impact on goal attainment ($d_{+} = 0.40$) that is comparable with that reported for goal intentions (d_{+} 0.36 according to Webb & Sheeran, 2006), suggesting that effective goal striving requires that people not only decide upon an appropriate goal (e.g., "What is it that I want to achieve?"), but also that they compare ongoing behavior or the current status of the outcome to that goal (e.g., "Where do I currently stand with respect to this goal?"). Monitoring goal progress serves to identify discrepancies between the current and desired state, which enables people to decide how best to allocate effort among salient goals (Carver & Scheier, 1982; Louro et al., 2007), and when and how to exercise restraint or initiate corrective action (Fishbach et al., 2012; Myrseth & Fishbach, 2009). In light of the present review, we contend that models concerned with specifying the determinants of intentions such as the Theory of Planned Behavior might profitably be extended to integrate the important role of monitoring goal progress. Such integration holds the promise of a more complete understanding of goal-directed behavior. At the practical level too, the present findings could serve to improve behavior change interventions by affording new targets for intervention beyond behavioral intentions (see also de Bruin et al., 2012).

The Impact of Dimensions of Progress Monitoring on Goal Attainment

By identifying the key dimensions on which efforts to monitor progress may differ (see Table 1), we were able to code these features of interventions and compute associations with both the frequency of monitoring and goal attainment. These analyses revealed support for our hypotheses concerning the match between the focus of progress monitoring and the dependent variable. Specifically, prompting participants to monitor their behavior had a significant impact on rates of behavioral performance but not on outcomes, whereas prompting participants to monitor outcomes had a significant impact on outcomes, but not on behavior. This finding can be explained by a goal systems perspective (Kruglanski et al., 2002), which suggests that goals can be achieved via a range of behavioral means. For example, the goal to reduce household energy bills could be achieved by taking shorter showers, by replacing light bulbs with low energy alternatives, or by fitting solar panels. Therefore, monitoring outcomes could prompt a range of corrective actions, and so is more likely to influence outcomes than the performance of any specific behavior. In contrast, monitoring behavior (e.g., the length of a shower) is likely to influence the performance of that behavior, but may not influence the outcome, particularly if the outcome can be influenced by a variety of behaviors. Monitoring behavior versus outcomes could also differentially influence commitment such that people who monitor outcomes become more committed to the goal and are prepared to substitute different means to attain relevant outcomes, whereas people who monitor a particular behavior become committed only to that particular means of goal attainment (Kruglanski, Pierro, & Sheveland, 2011).

Progress monitoring had larger effects on goal attainment when the information gleaned from monitoring was reported or made public, than when it was kept private. This finding may indicate that monitoring progress in public increases the amount of effort that people put into striving for the goal—due to a sense of public commitment (Cialdini, 2001; Kiesler, 1971), personal accountability (e.g., Stuckey et al., 2011), presentational concerns (Schienker et al., 1994), or experimenter demand (Zizzo, 2010). Future research might directly compare reported versus not reported forms of progress monitoring in order to assess whether these mechanisms mediate the effects of monitoring in public on outcomes.

We also observed larger effects of progress monitoring on goal attainment when the information obtained from monitoring was physically recorded than when it was not. There are a number of possible explanations for this effect. First, recording progress may increase the likelihood that the information is remembered, both in terms of strengthening the encoding of information and also facilitating retrieval. Second, given that information on goal progress may reflect badly on the self (Carlson, 2013; Karlsson, Loewenstein, & Seppi, 2009; Northcraft & Ashford, 1990; Tuckey, Brewer, & Williamson, 2002; Zuckerman, Brown, Fox, Lathin, & Minasian, 1979) or demand undesired action (Sweeny, Melnyk, Miller, & Shepperd, 2010), people may ignore or reject such information (for a review, see Webb et al., 2013). Thus, it is not enough merely to monitor progress—the person must also face up to what the information shows (akin to self-confrontation, Bailey & Sowder, 1970; Schoutrop, Lange, Hanewald, Davidovich, & Salomon, 2002). Information may be more difficult to ignore or reject when it has been recorded (Roggeveen & Johar, 2002), thereby reducing the scope for self-deception (Greenwald, 1997). Finally, recording information may increase goal commitment because evidence suggests that people feel more committed and certain about decisions that are expressed via action (Cioffi & Garner, 1996). Future research should examine the mechanisms that underlie the utility of the recording information on progress, and the circumstances in which such recording is likely to be particularly beneficial.

The nature of the reference value generally did not influence the effect of interventions on goal attainment. Although there was some evidence that participants prompted to evaluate their progress with respect to a past state did so more frequently than those prompted to evaluate their progress with respect to a desired future state, both effect sizes were very large and the use of these different reference values did not influence the effect of the interventions on goal attainment. One intriguing hypothesis that we were unable to test here is that different reference values are suited to different stages of goal striving. Research by Bonezzi, Brendl, and De Angelis (2011) suggests that people tend to adopt their past state as a reference value in the early stages of goal pursuit (i.e., people ask themselves "How far have I gone?") and adopt the desired end state as their reference point when nearing the goal (i.e., people ask themselves "How far do I have to go?"). It was also the case that there were insufficient studies to examine the use of others' performance as a reference value. Given the pervasiveness of social comparison (e.g., Collins, 1996; Pinkus, Lockwood, Schimmack, & Fournier, 2008; Suls, Martin, & Wheeler, 2002) and evidence attesting to the substantive impact that others' performance can have on self-regulatory processes (e.g., Aarts, Goll-witzer, & Hassin, 2004; Fitzsimons & Finkel, 2010; Shah, 2003a, 2003b), studies investigating the effects of monitoring goal progress with respect to others' performance are a priority for future research.

Although participants prompted to actively monitor their progress did so more frequently than those who passively monitored progress, both active and passive forms of monitoring influenced goal attainment, and there was no difference in their relative efficacy. Similarly, although participants who were prompted to monitor distance from the goal did so more frequently than those prompted to monitor their rate of progress toward their goal, both forms of monitoring were equally effective in promoting goal attainment. However, only three primary studies prompted participants to consider their rate of goal progress and so further tests are needed to draw firm conclusions, especially as small samples tend to bias the effect size upward (Coyne et al., 2010). Indeed, few empirical studies have explicitly investigated whether people are sensitive to the rate of discrepancy reduction (see, however, Gollwitzer & Rohloff, 1999; Hsee & Abelson, 1991, for notable exceptions).

Taken together, our findings provide some of the first tests of theoretical distinctions that have been drawn between different types of progress monitoring (e.g., Anseel et al., 2015; Ashford & Cummings, 1983; Wilde & Garvin, 2007) and information seeking (e.g., Berger, 2002), and make it clear that monitoring is not a unitary process. Rather, there are multiple ways in which people can assess their goal progress. The dimensions identified here may provide a useful impetus for examining the impact of specific forms of progress monitoring on goal attainment. In particular, there is a need for studies that directly compare the efficacy of different forms of progress monitoring and identify the mechanisms by which they influence goal attainment.

The present review found that, while all of the techniques and tools for promoting progress monitoring were effective, some were more effective than others. Ideally, studies should compare the effects of different methods of progress monitoring for the same goal (e.g., Helsel et al., 2007, compared the impact of completing detailed diaries vs. abbreviated diaries on monitoring food intake). Indeed, we intended to conduct such analyses in the present review; however, there were insufficient studies to permit meaningful comparisons. Even for the most frequently studied goal (weight loss; k = 50, 36% of studies), only three methods of progress monitoring (written diaries, websites, or PDAs) were used in at least three studies. Thus, caution is warranted in drawing conclusions about the effectiveness of different methods of progress monitoring. Research that explicitly compares different methods of monitoring goal progress will lead to more conclusive findings.

Previous reviews have found that interventions that incorporated additional BCTs alongside monitoring goal progress tended to have larger effects than interventions that prompted progress monitoring alone (e.g., Dombrowski et al., 2012; Febbraro & Clum, 1998; Greaves et al., 2011; Michie et al., 2009). Our findings support this idea—interventions that included goal setting, action planning, and some forms of feedback (namely, immediate feedback on behavior) alongside progress monitoring engendered larger effects than interventions that did not incorporate these additional BCTs. These findings could arise because additional

BCTs target different self-regulatory processes that serve to bolster the impact of progress monitoring. That is, goal setting may help people to set appropriate reference values (Bandura, 1991; Carver & Scheier, 1982), immediate feedback on behavior facilitates attention to and reinforces ongoing performance (Ashford, 1986; Della Libera & Chelazzi, 2006; Kluger & DeNisi, 1998), and planning helps people to act on discrepancies (for reviews, see Carraro & Gaudreau, 2013; Gollwitzer & Sheeran, 2006). More generally, these findings underline the idea that theoretically supported *combinations* of BCTs can be particularly effective in promoting goal attainment (Michie et al., 2009; Prestwich, Webb, & Conner, 2015).

The Role of Methodological Factors

The nature of the focal goal had a substantial impact on the size of the effects observed in the present review. Progress monitoring appeared to have larger effects on goal attainment when it was used to manage specific medical conditions (e.g., asthma, Bateman et al., 2008; blood pressure, Imai et al., 2003; diabetes, Allemann et al., 2009; Norris, Engelgau, & Narayan, 2001), compared with other health goals (e.g., weight loss or dieting). It was notable that most of the studies that met our inclusion criteria focused on health goals. In fact, only one study could be included in the present review that asked participants to monitor in a domain unrelated to health (time spent doing different activities, Runyan et al., 2013), despite reviews attesting to the benefits of self-monitoring in clinical, educational, and environmental domains (e.g., Abrahamse et al., 2005; Febbraro & Clum, 1998; Korotitsch & Nelson-Gray, 1999). One reason why studies in these domains could not be included in the present review is that they tended not to examine the impact of interventions on the frequency of progress monitoring (one of the key criteria for inclusion in the present review) meaning that it is difficult to attribute the effects of such interventions to changes in the frequency of progress monitoring. Such measures should be included in future studies in these domains.

Effect sizes in the present review were not influenced by the age or gender of the sample, but were influenced by the type of sample. Specifically, effect sizes tended to be smaller for participants with particular medical conditions compared with members of the general public. It is possible that chronic health conditions make it harder to monitor progress or change behavior, or alter the impact of behavior on health outcomes because of genetic or physiological factors. In either case, it is worth noting that the interventions still had substantive effects on progress monitoring and goal attainment even for participants with chronic health conditions.

Measurement features and indicators of study quality also influenced effect sizes. Effect sizes were larger when progress monitoring and goal attainment were measured objectively, rather than by self-report. This finding may suggest caution in using self-report measures as interventions can influence outcomes in ways that are not amenable to self-report (cf. Maidment, Jones, Webb, Hathway, & Gilbertson, 2014). Consistent with previous meta-analyses (e.g., Wood et al., 2008), interventions had smaller effects when participants and experimenters were blind to conditions. This finding suggests that expectations about the benefits of progress monitoring can influence both the frequency of monitoring and goal attainment. Success and quality of randomization were associated with larger effects. Fortunately, studies with poor random-

ization procedures were in the minority and effect sizes remained robust across different types of randomization.¹⁰ Finally, publication bias had a modest influence in the present review and effect sizes remained substantively unaltered in studies that had adequate power according to Coyne et al.'s (2010) criterion.

Limitations

Conclusions drawn from the present meta-analysis must be mindful of the evidence base upon which it stands. After a search that started with over 22,000 records, 138 tests provided data on the effect of interventions prompting progress monitoring on goal attainment and could be included in the meta-analysis. These tests provided a robust evidence base for answering our key research questions, but we acknowledge the paucity of data concerning effects in particular domains (e.g., behaviors not related to health), the impact of particular types of monitoring (e.g., only three studies examined the effect of monitoring the rate of progress), and how moderators combine to influence effect sizes (e.g., how different dimensions of progress monitoring can best be combined to promote goal attainment). It is also worth noting that our analyses of moderators did not correct for the increased Type I error rate associated with conducting multiple tests. This was because most of the effects did not derive from the same sample and our focus was on determining the magnitude of effects, rather than significance testing. Finally, we acknowledge that some moderators examined here are likely to be correlated (e.g., studies that prompt participants to monitor the outcomes of their behavior may also be more likely to also ask participants to physically record this information). Future research might address such potential multicollinearity by independently manipulating features of progress monitoring and examining the effects on goal attainment.

We also recognize that the nature of the control condition had an important influence on the effect size observed for the frequency of progress monitoring. Arguably, control conditions in which participants are not prompted to monitor their progress provide the clearest test of the impact of monitoring goal progress on outcomes. However, such studies rarely measured frequency of progress monitoring among participants in the control condition, and so we had to assume zero progress monitoring when computing effect sizes. An alternative approach would have been to substitute the mean frequency of progress monitoring from studies where these data were available. Unfortunately, the primary studies differed in too many substantive respects to permit this imputation strategy. We acknowledge that assuming zero levels of progress monitoring in the no-progress-monitoring control conditions may be suboptimal. However, in the absence of a viable alternative strategy, and in the light of evidence that people rarely monitor their progress unless prompted to do so (Liberman & Dar, 2009; Webb et al., 2013), we consider that the approach adopted here best captures the nature of the target processes. Further observational studies would be valuable, however, to confirm the validity of this ap-

We found that changes in the frequency of progress monitoring mediated the impact of interventions on goal attainment, suggest-

¹⁰ The only exception was the effect of interventions on goal attainment among (the relatively few) studies using cluster or minimization randomization procedures.

ing that progress monitoring is a key process by which people strive for goals. We also found that changes in behavior mediated the effect of the interventions on outcomes. However, both of these mediation analyses were conducted at the level of the study, rather than the participant. Although mediation analyses using metaanalytic data are useful for building theory, they do have a number of limitations (for a review, see Viswesvaran & Ones, 1995). For example, aggregating across characteristics of the intervention, different methodologies, and samples can influence effect sizes. One solution to this problem would be to be even more selective about which studies to include in the mediation analyses (e.g., focusing only on studies that target particular behaviors and that test the effect of similar interventions). However, the relatively small number of primary studies that reported relevant correlations in the present review meant that this it was not possible to be this selective. It is notable, however, that empirical studies that conducted mediation analyses using participants as the unit of analysis reached similar conclusions. For example, Wang et al. (2012) found that adherence to self-monitoring of diet and physical activity mediated the effect of a behavioral intervention on weight loss (see also Webber, Tate, Ward, & Bowling, 2010). In sum, notwithstanding its limitations, there are some grounds for thinking that the mediation analyses reported here accurately represent the processes under consideration.

Directions for Future Research

The present review observed that progress monitoring has an important role in shaping goal attainment, and thus raises a number of questions that might be addressed in future research. First, it will be important to better understand the factors influence the likelihood that people will monitor their goal progress. Although experimental studies that manipulate progress monitoring provide the best test of the effect of progress monitoring on goal attainment, these studies say little about the nature and determinants of spontaneous progress monitoring (i.e., what influences people to monitor in the first place, and how they go about doing so). Including measures of cognitions pertaining to monitoring (e.g., whether so doing is perceived as worthwhile or informative) could help to identify when and why people monitor their goal progress (for an illustrative approach, see Webb et al., 2014). Recent reviews (e.g., Anseel et al., 2015; Anseel, Lievens, & Levy, 2007; Webb et al., 2013) have adopted a self-motives framework (Sedikides & Strube, 1997) to propose that interactions among four different motives—self-assessment, self-improvement, selfenhancement, and self-verification-determine the nature and extent of self-initiated progress monitoring. For example, the desire to accurately assess progress may increase progress monitoring, whereas the desire to protect or enhance the self may inhibit progress monitoring, especially if one suspects that progress is poor. Although there is some empirical support for this perspective (e.g., Tuckey et al., 2002), the evidence to date has been limited to organizational contexts. Further research is needed to understand the determinants of monitoring outside these contexts and, in particular, how features of the focal goal, the situation, and the person combine to influence progress monitoring.

It will also be important to identify the most effective way to monitor goal progress in various contexts. The present review goes some way toward answering this question by showing that monitoring behavior is more likely to lead to changes in behavior than is monitoring outcomes, whereas changes in outcomes are more likely to occur when people monitor outcomes rather than behaviors. We also found that monitoring progress in public and physically recording progress had larger effects on goal attainment than monitoring that was done in private and not recorded. However, future research might also consider the optimum time to initiate progress monitoring and the optimum reference values to use at different time-points. Finally, it will be important to compare different methods for monitoring goal progress as the primary evidence base expands and technologies for supporting progress monitoring develop (e.g., diaries vs. electronic devices), and to examine how the different methods might be augmented by prompting relevant self-motives.

Conclusion

The present review of 138 interventions designed to promote progress monitoring suggests that (a) it is possible to engender large increases in the frequency of progress monitoring, and (b) increasing progress monitoring engenders a meaningful improvement in rates of behavioral performance and goal attainment. Our conclusion is that progress monitoring has a robust effect on goal attainment and constitutes a key component of effective self-regulation. Theoretical accounts of goal setting and intention formation should therefore be extended to embrace the role of progress monitoring in goal striving, and behavior change practitioners should consider this technique in future interventions. There is much to be done to unravel the conceptual significance and exploit the practical benefits of progress monitoring. However, we hope that the present review will spark further research to these ends.

References

References marked with an asterisk indicate studies included in the meta-analysis.

- Aarts, H., Dijksterhuis, A., & De Vries, P. (2001). On the psychology of drinking: Being thirsty and perceptually ready. *British Journal of Psychology*, 92, 631–642. http://dx.doi.org/10.1348/000712601162383
- Aarts, H., Gollwitzer, P. M., & Hassin, R. R. (2004). Goal contagion: Perceiving is for pursuing. *Journal of Personality and Social Psychology*, 87, 23–37. http://dx.doi.org/10.1037/0022-3514.87.1.23
- Abraham, C., & Michie, S. (2008). A taxonomy of behavior change techniques used in interventions. *Health Psychology*, 27, 379–387. http://dx.doi.org/10.1037/0278-6133.27.3.379
- *Abrahams, N., Jewkes, R., Lombard, C., Mathews, S., Campbell, J., & Meel, B. (2010). Impact of telephonic psycho-social support on adherence to post-exposure prophylaxis (PEP) after rape. AIDS Care, 22, 1173–1181. http://dx.doi.org/10.1080/09540121003692185
- Abrahamse, W., Steg, L., Vlek, C., & Rothengatter, T. A. (2005). Review of intervention studies aimed at household energy conservation. *Journal* of Environmental Psychology, 25, 273–291. http://dx.doi.org/10.1016/j .jenvp.2005.08.002
- *Abraira, C., Colwell, J. A., Nuttall, F. Q., Sawin, C. T., Nagel, N. J., Comstock, J. P., . . . Lee, H. S. (1995). Veterans Affairs Cooperative Study on glycemic control and complications in type II diabetes (VA CSDM). Results of the feasibility trial. *Diabetes Care*, 18, 1113–1123. http://dx.doi.org/10.2337/diacare.18.8.1113
- *Acharya, S. D., Elci, O. U., Sereika, S. M., Styn, M. A., & Burke, L. E. (2011). Using a personal digital assistant for self-monitoring influences diet quality in comparison to a standard paper record among overweight/

obese adults. *Journal of the American Dietetic Association*, 111, 583–588. http://dx.doi.org/10.1016/j.jada.2011.01.009

- Ajzen, I. (1991). The theory of planned behavior. Organizational Behavior and Human Decision Processes, 50, 179–211. http://dx.doi.org/10.1016/ 0749-5978(91)90020-T
- *Akers, J. D., Cornett, R. A., Savla, J. S., Davy, K. P., & Davy, B. M. (2012). Daily self-monitoring of body weight, step count, fruit/vegetable intake, and water consumption: A feasible and effective long-term weight loss maintenance approach. *Journal of the Academy of Nutrition and Dietetics*, 112, 685–692.e2. http://dx.doi.org/10.1016/j.jand.2012.01.022
- Albarracín, D., Johnson, B. T., Fishbein, M., & Muellerleile, P. A. (2001). Theories of reasoned action and planned behavior as models of condom use: A meta-analysis. *Psychological Bulletin*, 127, 142–161. http://dx .doi.org/10.1037/0033-2909.127.1.142
- Allemann, S., Houriet, C., Diem, P., & Stettler, C. (2009). Self-monitoring of blood glucose in non-insulin treated patients with Type 2 diabetes: A systematic review and meta-analysis. *Current Medical Research and Opinion*, 25, 2903–2913. http://dx.doi.org/10.1185/03007990903364665
- *Allen, J. K., Stephens, J., Dennison Himmelfarb, C. R., Stewart, K. J., & Hauck, S. (2013). Randomized controlled pilot study testing use of smartphone technology for obesity treatment. *Journal of Obesity*. Advance online publication.
- *Amsberg, S., Anderbro, T., Wredling, R., Lisspers, J., Lins, P.-E., Adamson, U., & Johansson, U.-B. (2009). A cognitive behavior therapy-based intervention among poorly controlled adult Type 1 diabetes patients—A randomized controlled trial. *Patient Education and Counseling*, 77, 72–80. http://dx.doi.org/10.1016/j.pec.2009.01.015
- *An, L. C., Perry, C. L., Lein, E. B., Klatt, C., Farley, D. M., Bliss, R. L., . . . Ehlinger, E. P. (2006). Strategies for increasing adherence to an online smoking cessation intervention for college students. *Nicotine & Tobacco Research*, 8, S7–S12. http://dx.doi.org/10.1080/14622200601039881
- *Anderson, J. W., Reynolds, L. R., Bush, H. M., Rinsky, J. L., & Washnock, C. (2011). Effect of a behavioral/nutritional intervention program on weight loss in obese adults: A randomized controlled trial. *Postgraduate Medicine*, 123, 205–213. http://dx.doi.org/10.3810/pgm.2011.09
- *Andrews, R. C., Cooper, A. R., Montgomery, A. A., Norcross, A. J., Peters, T. J., Sharp, D. J., . . . Dayan, C. M. (2011). Diet or diet plus physical activity versus usual care in patients with newly diagnosed Type 2 diabetes: The Early ACTID randomised controlled trial. *The Lancet*, 378, 129–139. http://dx.doi.org/10.1016/S0140-6736(11)60442-X
- Anseel, F., Beatty, A., Shen, W., Lievens, F., & Sackett, P. R. (2015). How are we doing after 30 years? A meta-analytic review of the antecedents and outcomes of feedback-seeking behavior. *Journal of Management*, 41, 318–348. http://dx.doi.org/10.1177/0149206313484521
- Anseel, F., Lievens, F., & Levy, P. E. (2007). A self-motives perspective on feedback-seeking behavior: Linking organizational behavior and social psychology research. *International Journal of Management Re*views, 9, 211–236. http://dx.doi.org/10.1111/j.1468-2370.2007.00210.x
- *Antypas, K., & Wangberg, S. C. (2014). An Internet- and mobile-based tailored intervention to enhance maintenance of physical activity after cardiac rehabilitation: Short-term results of a randomized controlled trial. *Journal of Medical Internet Research*, 16, e77. http://dx.doi.org/ 10.2196/jmir.3132
- *Arbour, K. P., & Martin Ginis, K. A. (2008). Improving body image one step at a time: Greater pedometer step counts produce greater body image improvements. *Body Image*, *5*, 331–336. http://dx.doi.org/10.1016/j.bodyim.2008.05.003
- *Aronson, B. S. (2006). Assessing the feasibility of a theory-driven selfmanagement intervention to promote short-term antibiotic adherence in

- college students (Unpublished doctoral dissertation). University of Massachusetts, Worcester, MA.
- Ashford, S. J. (1986). Feedback-seeking in individual adaptation: A resource perspective. Academy of Management Journal, 29, 465–487. http://dx.doi.org/10.2307/256219
- Ashford, S. J. (2003). Reflections on the looking glass: A review of research on feedback-seeking behavior in organizations. *Journal of Management*, 29, 773–799. http://dx.doi.org/10.1016/S0149-2063(03)00079-5
- Ashford, S. J., & Cummings, L. L. (1983). Feedback as an individual resource: Personal strategies of creating information. *Organizational Behavior and Human Performance*, 32, 370–398. http://dx.doi.org/10.1016/0030-5073(83)90156-3
- *Atienza, A. A., King, A. C., Oliveira, B. M., Ahn, D. K., & Gardner, C. D. (2008). Using hand-held computer technologies to improve dietary intake. *American Journal of Preventive Medicine*, 34, 514–518. http://dx.doi.org/10.1016/j.amepre.2008.01.034
- Austin, J. T., & Vancouver, J. B. (1996). Goal constructs in psychology: Structure, process, and content. *Psychological Bulletin*, 120, 338–375. http://dx.doi.org/10.1037/0033-2909.120.3.338
- Bailey, K. G., & Sowder, W. T., Jr. (1970). Audiotape and videotape self-confrontation in psychotherapy. *Psychological Bulletin*, 74, 127– 137. http://dx.doi.org/10.1037/h0029633
- Bandura, A. (1986). Social foundations of thought and action: A social cognitive theory. Englewood Cliffs, NJ: Prentice Hall.
- Bandura, A. (1991). Social cognitive theory of self-regulation. Organizational Behavior and Human Decision Processes, 50, 248–287. http://dx.doi.org/10.1016/0749-5978(91)90022-L
- Bandura, A. (1999). A social cognitive theory of personality. In L. Pervin & O. John (Eds.), *Handbook of personality* (2nd ed., pp. 154–196). New York, NY: Guilford Press Publications.
- Bateman, E. D., Hurd, S. S., Barnes, P. J., Bousquet, J., Drazen, J. M., FitzGerald, M., . . . Zar, H. J. (2008). Global strategy for asthma management and prevention: GINA executive summary. *The European Respiratory Journal*, 31, 143–178. http://dx.doi.org/10.1183/09031936 .00138707
- Baumeister, R. F., & Vohs, K. D. (2007). Self-regulation, ego depletion, and motivation. *Social and Personality Psychology Compass*, *1*, 1–14. http://dx.doi.org/10.1111/j.1751-9004.2007.00001.x
- *Beasley, J. M., Riley, W. T., Davis, A., & Singh, J. (2008). Evaluation of a PDA-based dietary assessment and intervention program: A randomized controlled trial. *Journal of the American College of Nutrition*, 27, 280–286. http://dx.doi.org/10.1080/07315724.2008.10719701
- *Bell, A. M., Fonda, S. J., Walker, M. S., Schmidt, V., & Vigersky, R. A. (2012). Mobile phone-based video messages for diabetes self-care support. *Journal of Diabetes Science and Technology, 6,* 310–319. http://dx.doi.org/10.1177/193229681200600214
- Belzer, M. E., Naar-King, S., Olson, J., Sarr, M., Thornton, S., Kahana, S. Y., . . . Clark, L. F., & the Adolescent Medicine Trials Network for HIV/AIDS Interventions. (2014). The use of cell phone support for non-adherent HIV-infected youth and young adults: An initial randomized and controlled intervention trial. *AIDS and Behavior*, *18*, 686–696. http://dx.doi.org/10.1007/s10461-013-0661-3
- *Berg, J., Dunbar-Jacob, J., & Sereika, S. M. (1997). An evaluation of a self-management program for adults with asthma. *Clinical Nursing Research*, 6, 225–238. http://dx.doi.org/10.1177/105477389700600304
- Berger, C. R. (2002). Strategic and nonstrategic information acquisition. *Human Communication Research*, 28, 287–297. http://dx.doi.org/10.1111/j.1468-2958.2002.tb00809.x
- *Blasco, A., Carmona, M., Fernández-Lozano, I., Salvador, C. H., Pascual, M., Sagredo, P. G., . . . Alonso-Pulpón, L. (2012). Evaluation of a telemedicine service for the secondary prevention of coronary artery disease. *Journal of Cardiopulmonary Rehabilitation and Prevention*, 32, 25–31. http://dx.doi.org/10.1097/HCR.0b013e3182343aa7

- Bonezzi, A., Brendl, C. M., & De Angelis, M. (2011). Stuck in the middle: The psychophysics of goal pursuit. *Psychological Science*, *22*, 607–612. http://dx.doi.org/10.1177/0956797611404899
- *Boutelle, K. N., Kirschenbaum, D. S., Baker, R. C., & Mitchell, M. E. (1999). How can obese weight controllers minimize weight gain during the high risk holiday season? By self-monitoring very consistently. Health Psychology, 18, 364–368. http://dx.doi.org/10.1037/0278-6133 .18.4.364
- *Brindal, E., Hendrie, G., Freyne, J., Coombe, M., Berkovsky, S., & Noakes, M. (2013). Design and pilot results of a mobile phone weight-loss application for women starting a meal replacement programme. *Journal of Telemedicine and Telecare*, 19, 166–174. http://dx.doi.org/10.1177/1357633X13479702
- Brown, P. C., Dunn, M. E., & Budney, A. J. (2014). Development and initial evaluation of a web-based program to increase parental awareness and monitoring of underage alcohol use: A brief report. *Journal of Child* & *Adolescent Substance Abuse*, 23, 109–115. http://dx.doi.org/10.1080/ 1067828X.2012.750553
- *Buist, A. S., Vollmer, W. M., Wilson, S. R., Frazier, E. A., & Hayward, A. D. (2006). A randomized clinical trial of peak flow versus symptom monitoring in older adults with asthma. *American Journal of Respiratory and Critical Care Medicine*, 174, 1077–1087. http://dx.doi.org/10.1164/rccm.200510-1606OC
- Burke, L. E., Wang, J., & Sevick, M. A. (2011). Self-monitoring in weight loss: A systematic review of the literature. *Journal of the American Dietetic Association*, 111, 92–102. http://dx.doi.org/10.1016/j.jada.2010 10.008
- Burke, V., Giangiulio, N., Gillam, H. F., Beilin, L. J., & Houghton, S. (2003). Physical activity and nutrition programs for couples: A randomized controlled trial. *Journal of Clinical Epidemiology*, 56, 421–432. http://dx.doi.org/10.1016/S0895-4356(02)00610-8
- Burnette, J. L., O'Boyle, E. H., VanEpps, E. M., Pollack, J. M., & Finkel, E. J. (2013). Mind-sets matter: A meta-analytic review of implicit theories and self-regulation. *Psychological Bulletin*, 139, 655–701. http://dx.doi.org/10.1037/a0029531
- *Caldwell, M. A., Peters, K. J., & Dracup, K. A. (2005). A simplified education program improves knowledge, self-care behavior, and disease severity in heart failure patients in rural settings. *American Heart Jour*nal, 150, 983. http://dx.doi.org/10.1016/j.ahj.2005.08.005
- *Carli, P., Crocetti, E., Chiarugi, A., Salvini, C., Nardini, P., Zipoli, G., & Simeone, E. (2008). The use of commercially available personal UV-meters does cause less safe tanning habits: A randomized-controlled trial. *Photochemistry and Photobiology*, 84, 758–763. http://dx.doi.org/10.1111/j.1751-1097.2007.00256.x
- Carlson, E. N. (2013). Overcoming the barriers to self-knowledge: Mindfulness as a path to seeing yourself as you really are. *Perspectives on Psychological Science*, 8, 173–186. http://dx.doi.org/10.1177/ 1745691612462584
- Carr, L. J., Dunsiger, S. I., Lewis, B., Ciccolo, J. T., Hartman, S., Bock, B., ... Marcus, B. H. (2013). Randomized controlled trial testing an internet physical activity intervention for sedentary adults. *Health Psychology*, 32, 328–336. http://dx.doi.org/10.1037/a0028962
- Carraro, N., & Gaudreau, P. (2013). Spontaneous and experimentally induced action planning and coping planning for physical activity: A meta-analysis. *Psychology of Sport and Exercise*, 14, 228–248. http:// dx.doi.org/10.1016/j.psychsport.2012.10.004
- *Carter, M. C., Burley, V. J., Nykjaer, C., & Cade, J. E. (2013). Adherence to a smartphone application for weight loss compared to website and paper diary: Pilot randomized controlled trial. *Journal of Medical Inter*net Research, 15, e32. http://dx.doi.org/10.2196/jmir.2283
- Carver, C. S., Johnson, S. L., Joormann, J., & Scheier, M. F. (2015). An evolving view of the structure of self-regulation. In G. H. E. Gendolla, M. Tops, & S. L. Koole (Eds.), *Handbook of biobehavioral approaches*

- to self-regulation (pp. 9-23). New York, NY: Springer. http://dx.doi.org/10.1007/978-1-4939-1236-0_2
- Carver, C. S., & Scheier, M. F. (1982). Control theory: A useful conceptual framework for personality-social, clinical, and health psychology. *Psychological Bulletin*, 92, 111–135. http://dx.doi.org/10.1037/0033-2909 .92.1.111
- Carver, C. S., & Scheier, M. F. (1990). Origins and functions of positive and negative affect: A control-process view. *Psychological Review*, 97, 19–35. http://dx.doi.org/10.1037/0033-295X.97.1.19
- Chaiken, S. (1980). Heuristic versus systematic information-processing and the use of source versus message cues in persuasion. *Journal of Personality and Social Psychology*, 39, 752–766. http://dx.doi.org/10 .1037/0022-3514.39.5.752
- Chalmers, I., Adams, M., Dickersin, K., Hetherington, J., Tarnow-Mordi, W., Meinert, C., . . . Chalmers, T. C. (1990). A cohort study of summary reports of controlled trials. *Journal of the American Medical Association*, 263, 1401–1405. http://dx.doi.org/10.1001/jama.1990.03440100117017
- Chambers, J. A., & Swanson, V. (2012). Stories of weight management: Factors associated with successful and unsuccessful weight maintenance. *British Journal of Health Psychology*, 17, 223–243. http://dx.doi .org/10.1111/j.2044-8287.2011.02030.x
- *Chambliss, H. O., Huber, R. C., Finley, C. E., McDoniel, S. O., Kitzman-Ulrich, H., & Wilkinson, W. J. (2011). Computerized self-monitoring and technology-assisted feedback for weight loss with and without an enhanced behavioral component. *Patient Education and Counseling*, 85, 375–382. http://dx.doi.org/10.1016/j.pec.2010.12.024
- *Chao, P. J. (2010). A group randomized trial to examine the feasibility and effects of pedometer use and self-monitoring of daily walking in people with severe and persistent mental illnesses (Unpublished doctoral thesis). University of Hawaii at Manoa, Honolulu, HI.
- *Chau, J. P., Lee, D. T., Yu, D. S., Chow, A. Y., Yu, W. C., Chair, S. Y., . . . Chick, Y. L. (2012). A feasibility study to investigate the acceptability and potential effectiveness of a telecare service for older people with chronic obstructive pulmonary disease. *International Journal of Medical Informatics*, 81, 674–682. http://dx.doi.org/10.1016/j.ijmedinf .2012.06.003
- *Cho, J.-H., Chang, S.-A., Kwon, H.-S., Choi, Y.-H., Ko, S.-H., Moon, S.-D., Yoon, K.-H. (2006). Long-term effect of the Internet-based glucose monitoring system on HbA1c reduction and glucose stability: A 30-month follow-up study for diabetes management with a ubiquitous medical care system. *Diabetes Care*, 29, 2625–2631. http://dx.doi.org/10.2337/dc05-2371
- Cialdini, R. B. (2001). Influence: Science and practice. Boston, MA: Allyn & Bacon.
- Cioffi, D., & Garner, R. (1996). On doing the decision: Effects of active versus passive choice on commitment and self-perception. *Personality* and Social Psychology Bulletin, 22, 133–147. http://dx.doi.org/10.1177/ 0146167296222003
- *Clarke, G., Kelleher, C., Hornbrook, M., Debar, L., Dickerson, J., & Gullion, C. (2009). Randomized effectiveness trial of an Internet, pure self-help, cognitive behavioral intervention for depressive symptoms in young adults. *Cognitive Behaviour Therapy*, 38, 222–234. http://dx.doi.org/10.1080/16506070802675353
- Cohen, J. (1992). A power primer. Psychological Bulletin, 112, 155–159. http://dx.doi.org/10.1037/0033-2909.112.1.155
- Collins, R. L. (1996). For better or worse: The impact of upward social comparison on self-evaluations. *Psychological Bulletin*, 119, 51–69. http://dx.doi.org/10.1037/0033-2909.119.1.51
- Conroy, D. E., Yang, C.-H., & Maher, J. P. (2014). Behavior change techniques in top-ranked mobile apps for physical activity. *American Journal of Preventive Medicine*, 46, 649–652. http://dx.doi.org/10.1016/j.amepre.2014.01.010

Cooke, R., & Sheeran, P. (2004). Moderation of cognition-intention and cognition-behaviour relations: A meta-analysis of properties of variables from the theory of planned behaviour. *British Journal of Social Psychology*, 43, 159–186. http://dx.doi.org/10.1348/0144666041501688

- Cooper, H. M. (1986). *Integrating research: A guide for literature reviews*. London, United Kingdom: Sage.
- Coster, S., Gulliford, M. C., Seed, P. T., Powrie, J. K., & Swaminathan, R. (2000). Self-monitoring in Type 2 diabetes mellitus: A meta-analysis. *Diabetic Medicine*, 17, 755–761. http://dx.doi.org/10.1046/j.1464-5491.2000.00390.x
- *Coughlin, J. W., Gullion, C. M., Brantley, P. J., Stevens, V. J., Bauck, A., Champagne, C. M., . . . Appel, L. J. (2013). Behavioral mediators of treatment effects in the weight loss maintenance trial. *Annals of Behavioral Medicine*, 46, 369–381. http://dx.doi.org/10.1007/s12160-013-9517-3
- Coyne, J. C., Thombs, B. D., & Hagedoorn, M. (2010). Ain't necessarily so: Review and critique of recent meta-analyses of behavioral medicine interventions in health psychology. *Health Psychology*, 29, 107–116. http://dx.doi.org/10.1037/a0017633
- *Cussler, E. C., Teixeira, P. J., Going, S. B., Houtkooper, L. B., Metcalfe, L. L., Blew, R. M., . . . Lohman, T. G. (2008). Maintenance of weight loss in overweight middle-aged women through the Internet. *Obesity*, *16*, 1052–1060. http://dx.doi.org/10.1038/oby.2008.19
- *de Blok, B. M. J., de Greef, M. H. G., ten Hacken, N. H. T., Sprenger, S. R., Postema, K., & Wempe, J. B. (2006). The effects of a lifestyle physical activity counseling program with feedback of a pedometer during pulmonary rehabilitation in patients with COPD: A pilot study. *Patient Education and Counseling*, 61, 48–55. http://dx.doi.org/10.1016/j.pec.2005.02.005
- de Bruin, M., Sheeran, P., Kok, G., Hiemstra, A., Prins, J. M., Hospers, H. J., & van Breukelen, G. J. P. (2012). Self-regulatory processes mediate the intention-behavior relation for adherence and exercise behaviors. *Health Psychology*, 31, 695–703. http://dx.doi.org/10.1037/ a0027425
- *De Cocker, K. A., De Bourdeaudhuij, I. M., & Cardon, G. M. (2008). The effect of pedometer use in combination with cognitive and behavioral support materials to promote physical activity. *Patient Education and Counseling*, 70, 209–214. http://dx.doi.org/10.1016/j.pec.2007.10.008
- *De Cocker, K., Spittaels, H., Cardon, G., De Bourdeaudhuij, I., & Vandelanotte, C. (2012). Web-based, computer-tailored, pedometer-based physical activity advice: Development, dissemination through general practice, acceptability, and preliminary efficacy in a randomized controlled trial. *Journal of Medical Internet Research*, 14, e53. http://dx.doi.org/10.2196/jmir.1959
- Della Libera, C., & Chelazzi, L. (2006). Visual selective attention and the effects of monetary rewards. *Psychological Science*, 17, 222–227. http:// dx.doi.org/10.1111/j.1467-9280.2006.01689.x
- *Dennis, E. A., Potter, K. L., Estabrooks, P. A., & Davy, B. M. (2012). Weight gain prevention for college freshmen: Comparing two social cognitive theory-based interventions with and without explicit self-regulation training. *Journal of Obesity*. Advance online publication.
- *Dennison, L., Morrison, L., Lloyd, S., Phillips, D., Stuart, B., Williams, S., . . . Yardley, L. (2014). Does brief telephone support improve engagement with a web-based weight management intervention? Randomized controlled trial. *Journal of Medical Internet Research*, 16, e95. http://dx.doi.org/10.2196/jmir.3199
- *D'Eramo, G. A. (1987). A comparison of intensity of educational intervention on knowledge, attitude, weight and metabolic control in obese individuals with Type II non-insulin dependent diabetes mellitus (Unpublished doctoral dissertation). Columbia University Teachers College, New York, NY.
- de Ridder, D. T. D., Lensvelt-Mulders, G., Finkenauer, C., Stok, F. M., & Baumeister, R. F. (2012). Taking stock of self-control: A meta-analysis of how trait self-control relates to a wide range of behaviors. *Personality*

- and Social Psychology Review, 16, 76–99. http://dx.doi.org/10.1177/1088868311418749
- *DeWalt, D. A., Malone, R. M., Bryant, M. E., Kosnar, M. C., Corr, K. E., Rothman, R. L., . . . Pignone, M. P. (2006). A heart failure self-management program for patients of all literacy levels: A randomized, controlled trial [ISRCTN11535170]. *BMC Health Services Research*, 6, 30. http://dx.doi.org/10.1186/1472-6963-6-30
- Dihoff, R. E., Brosvic, G. M., Epstein, M. L., & Cook, M. J. (2004). Provision of feedback during preparation for academic testing: Learning is enhanced by immediate but not delayed feedback. *The Psychological Record*, 54, 207–231.
- Dixon, W. J. (1960). Simplified estimation from censored normal samples. Annals of Mathematical Statistics, 31, 385–391. http://dx.doi.org/10.1214/aoms/1177705900
- Dombrowski, S. U., Sniehotta, F. F., Avenell, A., Johnston, M., MacLennan, G., & Araújo-Soares, V. (2012). Identifying active ingredients in complex behavioural interventions for obese adults with obesity-related co-morbidities or additional risk factors for co-morbidities: A systematic review. *Health Psychology Review*, 6, 7–32. http://dx.doi.org/10.1080/17437199.2010.513298
- *Domingo, M., Lupón, J., González, B., Crespo, E., López, R., Ramos, A., Bayes-Genis, A. (2011). Noninvasive remote telemonitoring for ambulatory patients with heart failure: Effect on number of hospitalizations, days in hospital, and quality of life. CARME (CAtalan Remote Management Evaluation) study. *Revista Espanola de Cardiologia*, 64, 277–285. http://dx.doi.org/10.1016/j.recesp.2010.10.032
- *Durán, A., Martín, P., Runkle, I., Pérez, N., Abad, R., Fernández, M., . . . Calle-Pascual, A. L. (2010). Benefits of self-monitoring blood glucose in the management of new-onset Type 2 diabetes mellitus: The St. Carlos Study, a prospective randomized clinic-based interventional study with parallel groups. *Journal of Diabetes*, 2, 203–211. http://dx.doi.org/10.1111/j.1753-0407.2010.00081.x
- Duval, S., & Tweedie, R. (2000). Trim and fill: A simple funnel-plot-based method of testing and adjusting for publication bias in meta-analysis. *Biometrics*, 56, 455–463. http://dx.doi.org/10.1111/j.0006-341X.2000 00455 x
- Duval, S., & Wicklund, R. (1972). A theory of objective self-awareness. New York, NY: Academic Press.
- Egger, M., Davey Smith, G., Schneider, M., & Minder, C. (1997). Bias in meta-analysis detected by a simple, graphical test. *British Medical Journal*, 315, 629-634. http://dx.doi.org/10.1136/bmj.315.7109.629
- Eisend, M. (2004). Is it still worth to be credible? A meta-analysis of temporal patterns of source credibility effects in marketing. Advances in Consumer Research Association for Consumer Research, 31, 352–357.
- Farmer, A. J., Wade, A. N., French, D. P., Simon, J., Yudkin, P., Gray, A., . . . Neil, H. A. (2009). Blood glucose self-monitoring in Type 2 diabetes: A randomised controlled trial. *Health Technology Assessment*, 13, 1–50. http://dx.doi.org/10.3310/hta13150
- *Farmer, A., Wade, A., Goyder, E., Yudkin, P., French, D., Craven, A., . . . Neil, A. (2007). Impact of self monitoring of blood glucose in the management of patients with non-insulin treated diabetes: Open parallel group randomised trial. *British Medical Journal*, 335, 132–136. http://dx.doi.org/10.1136/bmj.39247.447431.BE
- Febbraro, G. A. R., & Clum, G. A. (1998). Meta-analytic investigation of the effectiveness of self-regulatory components in the treatment of adult problem behaviors. *Clinical Psychology Review*, 18, 143–161. http://dx .doi.org/10.1016/S0272-7358(97)00008-1
- Fishbach, A., Touré-Tillery, M., Carter, T. J., & Sheldon, O. J. (2012, January). The problem with self-control. Paper presented at the Society for Personality and Social Psychology Conference, San Diego, CA.
- Fishbein, M. (1980). A theory of reasoned action: Some applications and implications. In H. Howe & M. Page (Eds.), Nebraska symposium on motivation (Vol. 27, pp. 65–116). Lincoln, NB: University of Nebraska Press.

- Fishbein, M., & Ajzen, I. (1975). Belief, attitude, intention and behavior: An introduction to theory and research. Reading, MA: Addison Wesley.
- Fitzsimons, G. M., & Finkel, E. J. (2010). Interpersonal influences on self-regulation. *Current Directions in Psychological Science*, 19, 101– 105. http://dx.doi.org/10.1177/0963721410364499
- Focht, B. C., Garver, M. J., Devor, S. T., Dials, J., Rose, M., Lucas, A. R., ... Rejeski, W. J. (2012). Improving maintenance of physical activity in older, knee osteoarthritis patients trial-pilot (IMPACT-P): Design and methods. *Contemporary Clinical Trials*, 33, 976–982. http://dx.doi.org/ 10.1016/j.cct.2012.04.012
- Ford, D. H. (1987). Humans as self-constructing living systems: A developmental perspective on behavior and personality. Hillsdale, NJ: Erlbaum
- French, D. P., Wade, A. N., Yudkin, P., Neil, H. A. W., Kinmonth, A. L., & Farmer, A. J. (2008). Self-monitoring of blood glucose changed non-insulin-treated Type 2 diabetes patients' beliefs about diabetes and self-monitoring in a randomized trial. *Diabetic Medicine*, 25, 1218–1228. http://dx.doi.org/10.1111/j.1464-5491.2008.02569.x
- *Gajecki, M., Berman, A. H., Sinadinovic, K., Rosendahl, I., & Andersson, C. (2014). Mobile phone brief intervention applications for risky alcohol use among university students: A randomized controlled study. *Addiction Science & Clinical Practice*, 9, 11. http://dx.doi.org/10.1186/1940-0640-9-11
- Gibbons, F. X., Gerrard, M., Blanton, H., & Russell, D. W. (1998). Reasoned action and social reaction: Willingness and intention as independent predictors of health risk. *Journal of Personality and Social Psychology*, 74, 1164–1180. http://dx.doi.org/10.1037/0022-3514.74.5.1164
- Gibbons, F. X., Gerrard, M., & Lane, D. J. (2003). A social-reaction model of adolescent health risk. In J. J. Suls & K. A. Wallston (Eds.), Social psychological foundations of health and illness (pp. 107–136). Oxford, United Kingdom: Blackwell. http://dx.doi.org/10.1002/9780470753552 cb5
- Gillis, M. E., Lumley, M. A., Mosley-Williams, A., Leisen, J. C. C., & Roehrs, T. (2006). The health effects of at-home written emotional disclosure in fibromyalgia: A randomized trial. *Annals of Behavioral Medicine*, 32, 135–146. http://dx.doi.org/10.1207/s15324796abm3202_11
- *Gokee LaRose, J., Gorin, A. A., & Wing, R. R. (2009). Behavioral self-regulation for weight loss in young adults: A randomized controlled trial. *The International Journal of Behavioral Nutrition and Physical Activity*, 6, 10. http://dx.doi.org/10.1186/1479-5868-6-10
- *Gokee LaRose, J., Tate, D. F., Gorin, A. A., & Wing, R. R. (2010). Preventing weight gain in young adults: A randomized controlled pilot study. *American Journal of Preventive Medicine*, 39, 63–68. http://dx.doi.org/10.1016/j.amepre.2010.03.011
- *Gold, B. C., Burke, S., Pintauro, S., Buzzell, P., & Harvey-Berino, J. (2007). Weight loss on the web: A pilot study comparing a structured behavioral intervention to a commercial program. *Obesity*, *15*, 155–164. http://dx.doi.org/10.1038/oby.2007.520
- Gollwitzer, P. M., & Moskowitz, G. B. (1996). Goal effects on action and cognition. In E. T. Higgins & A. W. Kruglanski (Eds.), Social psychology: Handbook of basic principles (pp. 361–399). New York, NY: Guilford Press.
- Gollwitzer, P. M., & Rohloff, U. B. (1999). The speed of goal pursuit. In
 R. S. Wyer (Ed.), *Advances in social cognition* (Vol. 12, pp. 147–159).
 Hillsdale, NJ: Erlbaum.
- Gollwitzer, P. M., & Sheeran, P. (2006). Implementation intentions and goal achievement: A meta-analysis of effects and processes. *Advances in Experimental Social Psychology*, 38, 69–120. http://dx.doi.org/10.1016/ S0065-2601(06)38002-1
- *Goto, M., Takedani, H., Haga, N., Kubota, M., Ishiyama, M., Ito, S., & Nitta, O. (2014). Self-monitoring has potential for home exercise programmes in patients with haemophilia. *Haemophilia*, 20, e121–e127. http://dx.doi.org/10.1111/hae.12355

- *Goulis, D. G., Giaglis, G. D., Boren, S. A., Lekka, I., Bontis, E., Balas, E. A., . . . Avramides, A. (2004). Effectiveness of home-centered care through telemedicine applications for overweight and obese patients: A randomized controlled trial. *International Journal of Obesity*, 28, 1391–1398. http://dx.doi.org/10.1038/sj.ijo.0802773
- Graham, A. L., Cha, S., Cobb, N. K., Fang, Y., Niaura, R. S., & Mushro, A. (2013). Impact of seasonality on recruitment, retention, adherence, and outcomes in a web-based smoking cessation intervention: Randomized controlled trial. *Journal of Medical Internet Research*, 15, e249. http://dx.doi.org/10.2196/jmir.2880
- Greaves, C. J., Sheppard, K. E., Abraham, C., Hardeman, W., Roden, M., Evans, P. H., . . . the IMAGE Study Group. (2011). Systematic review of reviews of intervention components associated with increased effectiveness in dietary and physical activity interventions. *BMC Public Health*, 11, 119. http://dx.doi.org/10.1186/1471-2458-11-119
- Greenwald, A. G. (1997). Self-knowledge and self-deception: Further consideration. In M. S. Myslobodsky (Ed.), *The mythomanias: The* nature of deception and self-deception (pp. 51–72). Mahwah, NJ: Erlbaum.
- *Haapala, I., Barengo, N. C., Biggs, S., Surakka, L., & Manninen, P. (2009). Weight loss by mobile phone: A 1-year effectiveness study. *Public Health Nutrition*, 12, 2382–2391. http://dx.doi.org/10.1017/S1368980009005230
- *Haddock, C. K., Poston, W. S. C., Lagrotte, C., Klotz, A. A., Oliver, T. L., Vander Veur, S. S., . . . Foreyt, J. P. (2014). Findings from an online behavioural weight management programme provided with or without a fortified diet beverage. *The British Journal of Nutrition*, 111, 372–379. http://dx.doi.org/10.1017/S0007114513002377
- Hagger, M. S., Wood, C., Stiff, C., & Chatzisarantis, N. L. D. (2010). Ego depletion and the strength model of self-control: A meta-analysis. *Psychological Bulletin*, 136, 495–525. http://dx.doi.org/10.1037/a0019486
- *Hannum, S. M., Carson, L., Evans, E. M., Canene, K. A., Petr, E. L., Bui, L., & Erdman, J. W., Jr. (2004). Use of portion-controlled entrees enhances weight loss in women. *Obesity Research*, 12, 538–546. http://dx.doi.org/10.1038/oby.2004.61
- Haynes, R. B., McKibbon, K. A., Wilczynski, N. L., Walter, S. D., & Werre, S. R. (2005). Optimal search strategies for retrieving scientifically strong studies of treatment from Medline: Analytical survey. *British Medical Journal*, 330, 1179–1182. http://dx.doi.org/10.1136/bmj 38446 498542 8F
- Hedges, L. V., & Olkin, I. (1985). Statistical methods for meta-analysis. Orlando, FL: Academic Press.
- *Hellerstedt, W. L., & Jeffery, R. W. (1997). The effects of a telephone-based intervention on weight loss. *American Journal of Health Promotion*, 11, 177–182. http://dx.doi.org/10.4278/0890-1171-11.3.177
- *Helsel, D. L., Jakicic, J. M., & Otto, A. D. (2007). Comparison of techniques for self-monitoring eating and exercise behaviors on weight loss in a correspondence-based intervention. *Journal of the American Dietetic Association*, 107, 1807–1810. http://dx.doi.org/10.1016/j.jada .2007.07.014
- Higgins, J. P. T., & Green, S. (2008). Special topics in statistics. In J.
 Higgins, J. Deeks, & D. Altman (Eds.), Cochrane handbook for systematic reviews of interventions (Version 5.0.1, Chapter 16, pp. 481–531).
 West Sussex, United Kingdom: The Cochrane Collaboration, John-Wiley & Sons. http://dx.doi.org/10.1002/9780470712184.ch16
- Higgins, J. P. T., & Green, S. (2011). Special topics in statistics. In J. Higgins, J. Deeks, & D. Altman (Eds.), Cochrane handbook for systematic reviews of interventions (Version 5.1.0, Chapter 16). The Cochrane Collaboration. Retrieved from http://www.cochrane-handbook.org
- *Homko, C. J., Deeb, L. C., Rohrbacher, K., Mulla, W., Mastrogiannis, D., Gaughan, J., . . . Bove, A. A. (2012). Impact of a telemedicine system with automated reminders on outcomes in women with gestational diabetes mellitus. *Diabetes Technology & Therapeutics*, 14, 624–629. http://dx.doi.org/10.1089/dia.2012.0010

Hsee, C. K., & Abelson, R. P. (1991). Velocity relation: Satisfaction as a function of the first derivative of outcome over time. *Journal of Per*sonality and Social Psychology, 60, 341–347. http://dx.doi.org/10.1037/ 0022-3514.60.3.341

- *Hurling, R., Catt, M., De Boni, M., Fairley, B. W., Hurst, T., Murray, P., . . . Sodhi, J. S. (2007). Using internet and mobile phone technology to deliver an automated physical activity program: Randomized controlled trial. *Journal of Medical Internet Research*, 9(2), e7. http://dx.doi.org/10.2196/imir.9.2.e7
- *Hyman, D. J., Ho, K. S. I., Dunn, J. K., & Simons-Morton, D. (1998). Dietary intervention for cholesterol reduction in public clinic patients. *American Journal of Preventive Medicine*, *15*, 139–145. http://dx.doi.org/10.1016/S0749-3797(98)00038-5
- Imai, Y., Otsuka, K., Kawano, Y., Shimada, K., Hayashi, H., Tochikubo, O., . . . Fukiyama, K. (2003). Japanese society of hypertension (JSH) guidelines for self-monitoring of blood pressure at home. *Hypertension Research*, 26, 771–782. http://dx.doi.org/10.1291/hypres.26.771
- *Janson, S. L., Fahy, J. V., Covington, J. K., Paul, S. M., Gold, W. M., & Boushey, H. A. (2003). Effects of individual self-management education on clinical, biological, and adherence outcomes in asthma. *The American Journal of Medicine*, 115, 620–626. http://dx.doi.org/10.1016/j.amjmed .2003.07.008
- *Janson, S. L., McGrath, K. W., Covington, J. K., Cheng, S.-C., & Boushey, H. A. (2009). Individualized asthma self-management improves medication adherence and markers of asthma control. *The Journal of Allergy and Clinical Immunology*, 123, 840–846. http://dx.doi.org/10.1016/j.jaci.2009.01.053
- *Jefferson, M. L. (2005). The effects of self-monitoring psychological states on behavioral weight management treatment (Unpublished doctoral dissertation). Ohio State University, Columbus, OH.
- *Jennings, C. A., Vandelanotte, C., Caperchione, C. M., & Mummery, W. K. (2014). Effectiveness of a web-based physical activity intervention for adults with Type 2 diabetes-a randomised controlled trial. *Preventive Medicine, 60, 33–40. http://dx.doi.org/10.1016/j.ypmed .2013.12.011
- Johnson, B. T. (1993). DSTAT. Software for the meta-analytic review of research literatures (rev. ed.). [Computer software]. Hillsdale, NJ: Erlbaum
- Johnson, R. E., Chang, C. H., & Lord, R. G. (2006). Moving from cognition to behavior: What the research says. *Psychological Bulletin*, 132, 381–415. http://dx.doi.org/10.1037/0033-2909.132.3.381
- Juni, P., Altman, D. G., & Matthias, E. (2001). Assessing the quality of randomised controlled trials. In M. Egger, G. Davey Smith, & D. G. Altman (Eds.), Systematic reviews in health care: Meta-analysis in context (2nd ed., pp. 87–108). London, United Kingdom: British Medical Journal Books. http://dx.doi.org/10.1002/9780470693926.ch5
- *Jurgens, C. Y., Lee, C. S., Reitano, J. M., & Riegel, B. (2013). Heart failure symptom monitoring and response training. *Heart & Lung*, 42, 273–280. http://dx.doi.org/10.1016/j.hrtlng.2013.03.005
- Kanfer, F. H., & Karoly, P. (1972). Self-control: A behavioristic excursion into the lion's den. *Behavior Therapy*, 3, 398–416. http://dx.doi.org/10 .1016/S0005-7894(72)80140-0
- Karlsson, N., Loewenstein, G., & Seppi, D. (2009). The ostrich effect: Selective attention to information. *Journal of Risk and Uncertainty*, 38, 95–115. http://dx.doi.org/10.1007/s11166-009-9060-6
- *Kempf, K., Tankova, T., & Martin, S. (2013). ROSSO-in-praxiinternational: Long-term effects of self-monitoring of blood glucose on glucometabolic control in patients with Type 2 diabetes mellitus not treated with insulin. *Diabetes Technology & Therapeutics*, 15, 89–96. http://dx.doi.org/10.1089/dia.2012.0213
- Kenny, D. A., Kashy, D. A., & Bolger, N. (1998). Data-analysis in social psychology. In D. Gilbert, S. Fiske, & G. Lindzey (Eds.), *The handbook* of social psychology (Vol. 4, pp. 233–265). New York, NY: Oxford University Press.

- Kiesler, C. A. (1971). The psychology of commitment: Experiments linking behavior to belief. New York, NY: Academic Press.
- *Kim, C., Draska, M., Hess, M. L., Wilson, E. J., & Richardson, C. R. (2012). A web-based pedometer programme in women with a recent history of gestational diabetes. *Diabetic Medicine*, 29, 278–283. http://dx.doi.org/10.1111/j.1464-5491.2011.03415.x
- *King, A. C., Ahn, D. K., Oliveira, B. M., Atienza, A. A., Castro, C. M., & Gardner, C. D. (2008). Promoting physical activity through hand-held computer technology. *American Journal of Preventive Medicine*, *34*, 138–142. http://dx.doi.org/10.1016/j.amepre.2007.09.025
- *Kirwan, M., Vandelanotte, C., Fenning, A., & Duncan, M. J. (2013). Diabetes self-management smartphone application for adults with Type 1 diabetes: Randomized controlled trial. *Journal of Medical Internet Research*, 15, e235. http://dx.doi.org/10.2196/jmir.2588
- Kluger, A. N., & DeNisi, A. (1998). Feedback interventions: Toward the understanding of a double-edged sword. *Current Directions in Psychological Science*, 7, 67–72. http://dx.doi.org/10.1111/1467-8721.ep10772989
- *Kobulnicky, C. J. H. (2002). The behavioral impact of teaching patients to monitor side effects of chemotherapy: An intervention study. Unpublished doctoral dissertation, University of Wisconsin, Madison, WI.
- Koole, S. (2009). The psychology of emotion regulation: An integrative review. Cognition and Emotion, 23, 4–41. http://dx.doi.org/10.1080/ 02699930802619031
- Korotitsch, W. J., & Nelson-Gray, R. O. (1999). An overview of self-monitoring research in assessment and treatment. *Psychological Assessment*, 11, 415–425. http://dx.doi.org/10.1037/1040-3590.11.4.415
- *Kraschnewski, J. L., Stuckey, H. L., Rovniak, L. S., Lehman, E. B., Reddy, M., Poger, J. M., . . . Sciamanna, C. N. (2011). Efficacy of a weight-loss website based on positive deviance. A randomized trial. American Journal of Preventive Medicine, 41, 610–614. http://dx.doi.org/10.1016/j.amepre.2011.08.012
- *Kristal, A. R., Curry, S. J., Shattuck, A. L., Feng, Z., & Li, S. (2000). A randomized trial of a tailored, self-help dietary intervention: The Puget Sound Eating Patterns study. *Preventive Medicine*, 31, 380–389. http://dx.doi.org/10.1006/pmed.2000.0711
- *Kroenke, K., Theobald, D., Wu, J., Norton, K., Morrison, G., Carpenter, J., & Tu, W. (2010). Effect of telecare management on pain and depression in patients with cancer: A randomized trial. *Journal of the American Medical Association*, 304, 163–171. http://dx.doi.org/10.1001/jama.2010.944
- Kruglanski, A. W., Pierro, A., & Sheveland, A. (2011). How many roads lead to Rome? Equifinality set-size and commitment to goals and means. *European Journal of Social Psychology*, 41, 344–352. http://dx.doi.org/ 10.1002/ejsp.780
- Kruglanski, A. W., Shah, J. Y., Fishbach, A., Friedman, R., Chun, W. Y., & Sleeth-Keppler, D. (2002). A theory of goal systems. Advances in Experimental Social Psychology, 34, 331–378. http://dx.doi.org/10.1016/S0065-2601(02)80008-9
- Kumkale, G. T., & Albarracín, D. (2004). The sleeper effect in persuasion: A meta-analytic review. *Psychological Bulletin*, 130, 143–172. http://dx.doi.org/10.1037/0033-2909.130.1.143
- *Kwon, H. S., Cho, J. H., Kim, H. S., Song, B. R., Ko, S. H., Lee, J. M., . . . Yoon, K. H. (2004). Establishment of blood glucose monitoring system using the internet. *Diabetes Care*, 27, 478–483. http://dx.doi.org/10.2337/diacare.27.2.478
- Latham, G. P., & Locke, E. A. (1991). Self-regulation through goal setting. Organizational Behavior and Human Decision Processes, 50, 212–247. http://dx.doi.org/10.1016/0749-5978(91)90021-K
- Latimer, A. E., Brawley, L. R., & Bassett, R. L. (2010). A systematic review of three approaches for constructing physical activity messages: What messages work and what improvements are needed? *The International Journal of Behavioral Nutrition and Physical Activity*, 7, 36. http://dx.doi.org/10.1186/1479-5868-7-36

- Levy, B. T., Xu, Y., Daly, J. M., & Ely, J. W. (2013). A randomized controlled trial to improve colon cancer screening in rural family medicine: An Iowa Research Network (IRENE) study. *Journal of the American Board of Family Medicine*, 26, 486–497. http://dx.doi.org/10.3122/ jabfm.2013.05.130041
- Lewin, K. (1951). Field theory in social science. New York, NY: Harper. Liberman, N., & Dar, R. (2009). Normal and pathological consequences of encountering difficulties in monitoring progress towards goals. In G. B. Moskowitz & H. Grant (Eds.), The psychology of goals (pp. 277–303). New York, NY: Guilford Press.
- Light, R. J., & Pillemer, D. B. (1984). Summing up. The science of reviewing research. Cambridge, MA: Harvard University Press.
- *Ligibel, J. A., Meyerhardt, J., Pierce, J. P., Najita, J., Shockro, L., Campbell, N., . . . Shapiro, C. (2012). Impact of a telephone-based physical activity intervention upon exercise behaviors and fitness in cancer survivors enrolled in a cooperative group setting. *Breast Cancer Research and Treatment*, 132, 205–213. http://dx.doi.org/10.1007/s10549-011-1882-7
- *Linde, J. A., & Jeffery, R. W. (2011). Testing a brief self-directed behavioral weight control program. *Behavioral Medicine*, *37*, 47–53. http://dx.doi.org/10.1080/08964289.2011.568992
- Locke, E. A., & Latham, G. P. (1990). A theory of goal-setting and task performance. Englewood Cliffs, NJ: Prentice Hall.
- Locke, E. A., Shaw, K. N., Saari, L. M., & Latham, G. P. (1981). Goal-setting and task performance 1969–1980. *Psychological Bulletin*, 90, 125–152. http://dx.doi.org/10.1037/0033-2909.90.1.125
- *Logan, A. G., Irvine, M. J., McIsaac, W. J., Tisler, A., Rossos, P. G., Easty, A., . . . Cafazzo, J. A. (2012). Effect of home blood pressure telemonitoring with self-care support on uncontrolled systolic hypertension in diabetics. *Hypertension*, 60, 51–57. http://dx.doi.org/10.1161/HYPERTENSIONAHA.111.188409
- Louro, M. J., Pieters, R., & Zeelenberg, M. (2007). Dynamics of multiple-goal pursuit. *Journal of Personality and Social Psychology*, 93, 174–193. http://dx.doi.org/10.1037/0022-3514.93.2.174
- Ma, J., Strub, P., Lavori, P. W., Buist, A. S., Camargo, C. A., Jr., Nadeau, K. C., . . . Xiao, L. (2013). DASH for asthma: A pilot study of the DASH diet in not-well-controlled adult asthma. *Contemporary Clinical Trials*, 35, 55–67. http://dx.doi.org/10.1016/j.cct.2013.04.008
- Maddux, J. E., & Rogers, R. W. (1980). Effects of source expertness, physical attractiveness, and supporting arguments on persuasion—A case of brains over beauty. *Journal of Personality and Social Psychology*, 39, 235–244. http://dx.doi.org/10.1037/0022-3514.39.2.235
- Maidment, C. D., Jones, C. R., Webb, T. L., Hathway, E. A., & Gilbertson, J. M. (2014). The impact of household energy efficiency measures on health: A meta-analysis. *Energy Policy*, 65, 583–593. http://dx.doi.org/ 10.1016/j.enpol.2013.10.054
- *Maljanian, R., Grey, N., Staff, I., & Conroy, L. (2005). Intensive telephone follow-up to a hospital-based disease management model for patients with diabetes mellitus. *Disease Management*, 8, 15–25. http:// dx.doi.org/10.1089/dis.2005.8.15
- Marlatt, G. A., & Kaplan, B. E. (1972). Self-initiated attempts to change behavior: A study of New Year's Resolutions. *Psychological Reports*, 30, 123–131. http://dx.doi.org/10.2466/pr0.1972.30.1.123
- *Márquez-Contreras, E., Martell-Claros, N., Gil-Guillén, V., de la Figuera-Von Wichmann, M., Casado-Martínez, J. J., Martin-de Pablos, J. L., Serra, A. (2006). Efficacy of a home blood pressure monitoring programme on therapeutic compliance in hypertension: The EAPACUM-HTA study. *Journal of Hypertension*, 24, 169–175. http://dx.doi.org/10 .1097/01.hjh.0000198023.53859.a2
- *Maruyama, C., Kimura, M., Okumura, H., Hayashi, K., & Arao, T. (2010). Effect of a worksite-based intervention program on metabolic parameters in middle-aged male white-collar workers: A randomized controlled trial. *Preventive Medicine*, *51*, 11–17. http://dx.doi.org/10.1016/j.ypmed.2010.04.008

- McEachan, R. R. C., Conner, M., Taylor, N. J., & Lawton, R. J. (2011).
 Prospective prediction of health-related behaviours with the Theory of Planned Behaviour: A meta-analysis. *Health Psychology Review*, 5, 97–144. http://dx.doi.org/10.1080/17437199.2010.521684
- *McKinstry, B., Hanley, J., Wild, S., Pagliari, C., Paterson, M., Lewis, S., . . . Padfield, P. (2013). Telemonitoring based service redesign for the management of uncontrolled hypertension: Multicentre randomised controlled trial. *British Medical Journal*, 346, f3030. http://dx.doi.org/10.1136/bmi.f3030
- *McManus, R. J., Mant, J., Bray, E. P., Holder, R., Jones, M. I., Greenfield, S., Hobbs, F. D. R. (2010). Telemonitoring and self-management in the control of hypertension (TASMINH2): A randomised controlled trial. *Lancet*, 376, 163–172. http://dx.doi.org/10.1016/S0140-6736(10)60964-6
- *McMurdo, M. E. T., Sugden, J., Argo, I., Boyle, P., Johnston, D. W., Sniehotta, F. F., & Donnan, P. T. (2010). Do pedometers increase physical activity in sedentary older women? A randomized controlled trial. *Journal of the American Geriatrics Society*, *58*, 2099–2106. http://dx.doi.org/10.1111/j.1532-5415.2010.03127.x
- *Mehos, B. M., Saseen, J. J., & MacLaughlin, E. J. (2000). Effect of pharmacist intervention and initiation of home blood pressure monitoring in patients with uncontrolled hypertension. *Pharmacotherapy*, 20, 1384–1389. http://dx.doi.org/10.1592/phco.20.17.1384.34891
- Michie, S., Abraham, C., Whittington, C., McAteer, J., & Gupta, S. (2009). Effective techniques in healthy eating and physical activity interventions: A meta-regression. *Health Psychology*, 28, 690–701. http://dx.doi.org/10.1037/a0016136
- Michie, S., Ashford, S., Sniehotta, F. F., Dombrowski, S. U., Bishop, A., & French, D. P. (2011). A refined taxonomy of behaviour change techniques to help people change their physical activity and healthy eating behaviours: The CALO-RE taxonomy. *Psychology & Health*, 26, 1479–1498. http://dx.doi.org/10.1080/08870446.2010.540664
- Michie, S., Richardson, M., Johnston, M., Abraham, C., Francis, J., Hardeman, W., . . . Wood, C. E. (2013). The behavior change techniques taxonomy (v1) of 93 hierarchically clustered techniques: Building an international consensus for the reporting of behavior change interventions. *Annals of Behavioral Medicine*. Advance online publication.
- Miller, G. A., Galanter, E., & Pribram, K. H. (1960). Plans and the structure of behavior. New York, NY: Holt, Rinehart, & Winston. http://dx.doi.org/10.1037/10039-000
- Moher, D., Cook, D. J., Eastwood, S., Olkin, I., Rennie, D., & Stroup, D. F. (1999). Improving the quality of reports of meta-analyses of randomised controlled trials: The QUOROM statement. Quality of Reporting of Meta-analyses. *Lancet*, 354, 1896–1900. http://dx.doi.org/10.1016/S0140-6736(99)04149-5
- Moja, L. P., Telaro, E., D'Amico, R., Moschetti, I., Coe, L., & Liberati, A. (2005). Assessment of methodological quality of primary studies by systematic reviews: Results of the metaquality cross sectional study. *British Medical Journal*, 330, 1053–1055. http://dx.doi.org/10.1136/bmj.38414.515938.8F
- *Moreland, E. C., Volkening, L. K., Lawlor, M. T., Chalmers, K. A., Anderson, B. J., & Laffel, L. M. B. (2006). Use of a blood glucose monitoring manual to enhance monitoring adherence in adults with diabetes: A randomized controlled trial. *Archives of Internal Medicine*, 166, 689–695. http://dx.doi.org/10.1001/archinte.166.6.689
- *Morgan, P. J., Lubans, D. R., Collins, C. E., Warren, J. M., & Callister, R. (2009). The SHED-IT randomized controlled trial: Evaluation of an Internet-based weight-loss program for men. *Obesity*, *17*, 2025–2032. http://dx.doi.org/10.1038/oby.2009.85
- *Muchmore, D. B., Springer, J., & Miller, M. (1994). Self-monitoring of blood glucose in overweight Type 2 diabetic patients. *Acta Diabetologica*, 31, 215–219. http://dx.doi.org/10.1007/BF00571954
- Myrseth, K. O. R., & Fishbach, A. (2009). Self-control: A function of knowing when and how to exercise restraint. *Current Directions in*

Psychological Science, *18*, 247–252. http://dx.doi.org/10.1111/j.1467-8721.2009.01645.x

- *Nanchahal, K., Townsend, J., Letley, L., Haslam, D., Wellings, K., & Haines, A. (2009). Weight-management interventions in primary care: A pilot randomised controlled trial. *The British Journal of General Practice*, 59, e157–e166. http://dx.doi.org/10.3399/bjgp09X420617
- Neal, D. T., Wood, W., Wu, M., & Kurlander, D. (2011). The pull of the past: When do habits persist despite conflict with motives? *Personality* and Social Psychology Bulletin, 37, 1428–1437. http://dx.doi.org/10 .1177/0146167211419863
- *Nguyen, H. Q., Gill, D. P., Wolpin, S., Steele, B. G., & Benditt, J. O. (2009). Pilot study of a cell phone-based exercise persistence intervention post-rehabilitation for COPD. *International Journal of Chronic Obstructive Pulmonary Disease*, 4, 301–313. http://dx.doi.org/10.2147/COPD.S6643
- Norcross, J. C., & Vangarelli, D. J. (1988). The resolution solution: Longitudinal examination of New Year's change attempts. *Journal of Substance Abuse*, 1, 127–134. http://dx.doi.org/10.1016/S0899-3289(88)80016-6
- Norris, S. L., Engelgau, M. M., & Narayan, K. M. V. (2001). Effectiveness of self-management training in Type 2 diabetes: A systematic review of randomized controlled trials. *Diabetes Care*, 24, 561–587. http://dx.doi.org/10.2337/diacare.24.3.561
- Northcraft, G. B., & Ashford, S. J. (1990). The preservation of self in everyday life: The effects of performance expectations and feedback context on feedback inquiry. *Organizational Behavior and Human Decision Processes*, 47, 42–64. http://dx.doi.org/10.1016/0749-5978(90)90046-C
- Oishi, S., Diener, E., & Lucas, R. E. (2007). The optimum level of well-being: Can people be too happy? *Perspectives on Psychological Science*, 2, 346–360. http://dx.doi.org/10.1111/j.1745-6916.2007
- *O'Kane, M. J., Bunting, B., Copeland, M., & Coates, V. E. (2008). Efficacy of self monitoring of blood glucose in patients with newly diagnosed Type 2 diabetes (ESMON study): Randomised controlled trial. *British Medical Journal*, 336, 1174–1177. http://dx.doi.org/10.1136/bmj.39534.571644.BE
- Olson, R., Schmidt, S., Winkler, C., & Wipfli, B. (2011). The effects of target behavior choice and self-management skills training on compliance with behavioral self-monitoring. *American Journal of Health Promotion*, 25, 319–324. http://dx.doi.org/10.4278/ajhp.090421-QUAN-143
- Opitz, B., Ferdinand, N. K., & Mecklinger, A. (2011). Timing matters: The impact of immediate and delayed feedback on artificial language learning. Frontiers in Human Neuroscience, 5, 8. http://dx.doi.org/10.3389/ fnhum.2011.00008
- *Ornes, L. L. (2006). A theory-based, Web-mediated physical activity intervention for college women (Unpublished doctoral thesis). The University of Utah, Salt Lake City, UT.
- *Orsama, A. L., Lähteenmäki, J., Harno, K., Kulju, M., Wintergerst, E., Schachner, H., . . . Fisher, W. A. (2013). Active assistance technology reduces glycosylated hemoglobin and weight in individuals with Type 2 diabetes: Results of a theory-based randomized trial. *Diabetes Technology & Therapeutics*, 15, 662–669. http://dx.doi.org/10.1089/dia.2013 .0056
- *Oshima, Y., Matsuoka, Y., & Sakane, N. (2013). Effect of weight-loss program using self-weighing twice a day and feedback in overweight and obese subject: A randomized controlled trial. *Obesity Research & Clinical Practice*, 7, e361–e366. http://dx.doi.org/10.1016/j.orcp.2012
- Ouellette, J. A., & Wood, W. (1998). Habit and intention in everyday life: The multiple processes by which past behavior predicts future behavior. *Psychological Bulletin*, 124, 54–74. http://dx.doi.org/10.1037/0033-2909.124.1.54

- Oxman, A. D., & Guyatt, G. H. (1988). Guidelines for reading literature reviews. Canadian Medical Association Journal, 138, 697–703.
- *Pellegrini, C. A., Verba, S. D., Otto, A. D., Helsel, D. L., Davis, K. K., & Jakicic, J. M. (2012). The comparison of a technology-based system and an in-person behavioral weight loss intervention. *Obesity*, *20*, 356–363. http://dx.doi.org/10.1038/oby.2011.13
- Peters, J. L., Sutton, A. J., Jones, D. R., Abrams, K. R., & Rushton, L. (2007). Performance of the trim and fill method in the presence of publication bias and between-study heterogeneity. *Statistics in Medicine*, 26, 4544–4562. http://dx.doi.org/10.1002/sim.2889
- *Petersen, C. B., Severin, M., Hansen, A. W., Curtis, T., Grønbæk, M., & Tolstrup, J. S. (2012). A population-based randomized controlled trial of the effect of combining a pedometer with an intervention toolkit on physical activity among individuals with low levels of physical activity or fitness. *Preventive Medicine*, 54, 125–130. http://dx.doi.org/10.1016/j.ypmed.2011.12.012
- *Petrella, R. J., Stuckey, M. I., Shapiro, S., & Gill, D. P. (2014). Mobile health, exercise and metabolic risk: A randomized controlled trial. BMC Public Health, 14, 1082. http://dx.doi.org/10.1186/1471-2458-14-1082
- *Phelan, S., Phipps, M. G., Abrams, B., Darroch, F., Grantham, K., Schaffner, A., & Wing, R. R. (2014). Does behavioral intervention in pregnancy reduce postpartum weight retention? Twelve-month outcomes of the Fit for Delivery randomized trial. *The American Journal of Clinical Nutrition*, 99, 302–311. http://dx.doi.org/10.3945/ajcn.113.070151
- *Piette, J. D., Richardson, C., Himle, J., Duffy, S., Torres, T., Vogel, M., . . . Valenstein, M. (2011). A randomized trial of telephonic counseling plus walking for depressed diabetes patients. *Medical Care*, 49, 641–648. http://dx.doi.org/10.1097/MLR.0b013e318215d0c9
- Pinkus, R. T., Lockwood, P., Schimmack, U., & Fournier, M. A. (2008).
 For better and for worse: Everyday social comparisons between romantic partners. *Journal of Personality and Social Psychology*, 95, 1180–1201. http://dx.doi.org/10.1037/0022-3514.95.5.1180
- Poirier, J., & Cobb, N. K. (2012). Social influence as a driver of engagement in a web-based health intervention. *Journal of Medical Internet Research*, 14, e36. http://dx.doi.org/10.2196/jmir.1957
- Polivy, J., Herman, C. P., Hackett, R., & Kuleshnyk, I. (1986). The effects of self-attention and public attention on eating in restrained and unrestrained subjects. *Journal of Personality and Social Psychology*, 50, 1253–1260. http://dx.doi.org/10.1037/0022-3514.50.6.1253
- *Polonsky, W. H., Fisher, L., Schikman, C. H., Hinnen, D. A., Parkin, C. G., Jelsovsky, Z., . . . Wagner, R. S. (2011). Structured self-monitoring of blood glucose significantly reduces A1C levels in poorly controlled, noninsulin-treated Type 2 diabetes: Results from the Structured Testing Program study. *Diabetes Care*, 34, 262–267. http://dx.doi.org/10.2337/dc10-1732
- *Polzien, K. M., Jakicic, J. M., Tate, D. F., & Otto, A. D. (2007). The efficacy of a technology-based system in a short-term behavioral weight loss intervention. *Obesity*, *15*, 825–830. http://dx.doi.org/10.1038/oby.2007.584
- Pornpitakpan, C. (2004). The persuasiveness of source credibility: A critical review of five decades' evidence. *Journal of Applied Social Psychology*, 34, 243–281. http://dx.doi.org/10.1111/j.1559-1816.2004.tb02547.x
- Portnoy, D. B., Scott-Sheldon, L. A. J., Johnson, B. T., & Carey, M. P. (2008). Computer-delivered interventions for health promotion and behavioral risk reduction: A meta-analysis of 75 randomized controlled trials, 1988–2007. Preventive Medicine, 47, 3–16. http://dx.doi.org/10.1016/j.ypmed.2008.02.014
- Powers, W. T. (1973). Behavior: The control of perception. Chicago, IL: Aldine.
- Powers, W. T., Clark, R. K., & McFarland, R. L. (1960a). A general feedback theory of human behavior: Part I. *Perceptual and Motor Skills*, 11, 71–88. http://dx.doi.org/10.2466/pms.1960.11.1.71

- Powers, W. T., Clark, R. K., & McFarland, R. L. (1960b). A general feedback theory of human behavior: Part II. *Perceptual and Motor Skills*, 11, 309–323. http://dx.doi.org/10.2466/pms.1960.11.3.309
- Prestwich, A., Webb, T. L., & Conner, M. T. (2015). Using theory to develop and test interventions to promote changes in health behaviour: Evidence, issues, and recommendations. *Current Opinion in Psychology*, 5, 1–5. http://dx.doi.org/10.1016/j.copsyc.2015.02.011
- *Proudfoot, J., Clarke, J., Birch, M.-R., Whitton, A. E., Parker, G., Manicavasagar, V., . . . Hadzi-Pavlovic, D. (2013). Impact of a mobile phone and web program on symptom and functional outcomes for people with mild-to-moderate depression, anxiety and stress: A randomised controlled trial. *BMC Psychiatry*, 13, 312. http://dx.doi.org/10.1186/1471-244X-13-312
- *Quinn, C. C., Clough, S. S., Minor, J. M., Lender, D., Okafor, M. C., & Gruber-Baldini, A. (2008). WellDoc mobile diabetes management randomized controlled trial: Change in clinical and behavioral outcomes and patient and physician satisfaction. *Diabetes Technology & Therapeutics*, 10, 160–168. http://dx.doi.org/10.1089/dia.2008.0283
- *Ralston, J. D., Cook, A. J., Anderson, M. L., Catz, S. L., Fishman, P. A., Carlson, J., . . . Green, B. B. (2014). Home blood pressure monitoring, secure electronic messaging and medication intensification for improving hypertension control: A mediation analysis. *Applied Clinical Informatics*, 5, 232–248. http://dx.doi.org/10.4338/ACI-2013-10-RA-0079
- *Raynor, H. A., Steeves, E. A., Hecht, J., Fava, J. L., & Wing, R. R. (2012). Limiting variety in non-nutrient-dense, energy-dense foods during a lifestyle intervention: A randomized controlled trial. *The American Journal of Clinical Nutrition*, 95, 1305–1314. http://dx.doi.org/10.3945/aicn.111.031153
- Reijonsaari, K., Vehtari, A., Kahilakoski, O. P., van Mechelen, W., Aro, T., & Taimela, S. (2012). The effectiveness of physical activity monitoring and distance counseling in an occupational setting—Results from a randomized controlled trial (CoAct). BMC Public Health, 12, 344. http://dx.doi.org/10.1186/1471-2458-12-344
- Rhodes, R. E., & de Bruijn, G.-J. (2013). How big is the physical activity intention-behaviour gap? A meta-analysis using the action control framework. *British Journal of Health Psychology*, 18, 296–309. http://dx.doi.org/10.1111/bjhp.12032
- *Richardson, C. R., Buis, L. R., Janney, A. W., Goodrich, D. E., Sen, A., Hess, M. L., . . . Piette, J. D. (2010). An online community improves adherence in an internet-mediated walking program. Pt. 1: Results of a randomized controlled trial. *Journal of Medical Internet Research*, 12, e71. http://dx.doi.org/10.2196/jmir.1338
- Richardson, C. R., Newton, T. L., Abraham, J. J., Sen, A., Jimbo, M., & Swartz, A. M. (2008). A meta-analysis of pedometer-based walking interventions and weight loss. *Annals of Family Medicine*, 6, 69–77. http://dx.doi.org/10.1370/afm.761
- Rogers, R. W. (1983). Cognitive and physiological processes in fear appeals and attitude change: A revised theory of protection motivation. In J. T. Cacioppo & R. E. Petty (Eds.), Social psychophysiology: A sourcebook (pp. 153–176). London, United Kingdom: Guilford Press.
- Roggeveen, A. L., & Johar, G. V. (2002). Perceived source variability versus familiarity: Testing competing explanations for the truth effect. *Journal of Consumer Psychology*, 12, 81–91. http://dx.doi.org/10.1207/ S15327663JCP1202_02
- *Rosal, M. C., Ockene, I. S., Restrepo, A., White, M. J., Borg, A., Olendzki, B., . . . Reed, G. (2011). Randomized trial of a literacy-sensitive, culturally tailored diabetes self-management intervention for low-income Latinos: Latinos en control. *Diabetes Care*, 34, 838–844. http://dx.doi.org/10.2337/dc10-1981
- *Rosal, M. C., Olendzki, B., Reed, G. W., Gumieniak, O., Scavron, J., & Ockene, I. (2005). Diabetes self-management among low-income Spanish-speaking patients: A pilot study. *Annals of Behavioral Medicine*, 29, 225–235. http://dx.doi.org/10.1207/s15324796abm2903_9

- *Rote, A. E. (2013). Examining the efficacy of a Facebook-mediated intervention to increase steps per day in college freshmen. Unpublished doctoral dissertation, University of Wisconsin, Milwaukee, WI.
- Rothstein, H. R., Sutton, A. J., & Borenstein, M. (2005). Publication bias in meta-analysis: Prevention, assessment, and adjustments. Chichester, United Kingdom: Wiley. http://dx.doi.org/10.1002/0470870168
- *Runyan, J. D., Steenbergh, T. A., Bainbridge, C., Daugherty, D. A., Oke, L., & Fry, B. N. (2013). A smartphone ecological momentary assessment/intervention "app" for collecting real-time data and promoting self-awareness. *PLoS ONE*, 8, e71325. http://dx.doi.org/10.1371/journal.pone.0071325
- *Samuel-Hodge, C. D., Johnston, L. F., Gizlice, Z., Garcia, B. A., Lindsley, S. C., Bramble, K. P., . . . Keyserling, T. C. (2009). Randomized trial of a behavioral weight loss intervention for low-income women: The Weight Wise Program. *Obesity*, *17*, 1891–1899. http://dx.doi.org/10.1038/oby.2009.128
- Schienker, B. R., Dlugolecki, D. W., & Doherty, K. (1994). The impact of self-presentations on self-appraisals and behavior: The power of public commitment. *Personality and Social Psychology Bulletin*, 20, 20–33. http://dx.doi.org/10.1177/0146167294201002
- Schoutrop, M. J. A., Lange, A., Hanewald, G., Davidovich, U., & Salomon, H. (2002). Structured writing and processing major stressful events: A controlled trial. *Psychotherapy and Psychosomatics*, 71, 151–157. http:// dx.doi.org/10.1159/000056282
- Schwarzer, R. (1988). Meta: Programs for secondary data analysis. Berlin, Germany: Free University of Berlin.
- Sedikides, C., & Strube, M. J. (1997). Self-evaluation: To thine own self be good, to thine own self be sure, to thine own self be true, and to thine own self be better. *Advances in Experimental Social Psychology*, 29, 209–269. http://dx.doi.org/10.1016/S0065-2601(08)60018-0
- *Sengpiel, J., Fuehner, T., Kugler, C., Avsar, M., Bodmann, I., Boemke, A., . . . Gottlieb, J. (2010). Use of telehealth technology for home spirometry after lung transplantation: A randomized controlled trial. *Progress in Transplantation*, 20, 310–317. http://dx.doi.org/10.7182/prtr.20.4.5522u13010202761
- *Seto, E., Leonard, K. J., Cafazzo, J. A., Barnsley, J., Masino, C., & Ross, H. J. (2012). Mobile phone-based telemonitoring for heart failure management: A randomized controlled trial. *Journal of Medical Internet Research*, 14, e31. http://dx.doi.org/10.2196/jmir.1909
- Shah, J. (2003a). The motivational looking glass: How significant others implicitly affect goal appraisals. *Journal of Personality and Social Psychology*, 85, 424–439. http://dx.doi.org/10.1037/0022-3514.85.3 .424
- Shah, J. (2003b). Automatic for the people: How representations of significant others implicitly affect goal pursuit. *Journal of Personality and Social Psychology*, 84, 661–681. http://dx.doi.org/10.1037/0022-3514.84.4.661
- Shah, J. Y., Friedman, R., & Kruglanski, A. W. (2002). Forgetting all else: On the antecedents and consequences of goal shielding. *Journal of Personality and Social Psychology*, 83, 1261–1280. http://dx.doi.org/10.1037/0022-3514.83.6.1261
- *Shapiro, J. R., Koro, T., Doran, N., Thompson, S., Sallis, J. F., Calfas, K., & Patrick, K. (2012). Text4Diet: A randomized controlled study using text messaging for weight loss behaviors. *Preventive Medicine*, 55, 412–417. http://dx.doi.org/10.1016/j.ypmed.2012.08.011
- Sheeran, P. (2002). Intention-behavior relations: A conceptual and empirical review. European Review of Social Psychology, 12, 1–36. http://dx.doi.org/10.1080/14792772143000003
- Sheeran, P., & Abraham, C. (2003). Mediator of moderators: Temporal stability of intention and the intention-behavior relation. *Personality and Social Psychology Bulletin*, 29, 205–215. http://dx.doi.org/10.1177/ 0146167202239046
- Sheeran, P., Milne, S., Webb, T. L., & Gollwitzer, P. M. (2005). Imple-

mentation intentions and health behaviour. In M. Conner (Ed.), *Predicting health behaviour: Research and practice with social cognition models* (pp. 276–323). New York, NY: Open University Press.

- Sheeran, P., Trafimow, D., & Armitage, C. J. (2003). Predicting behaviour from perceived behavioural control: Tests of the accuracy assumption of the theory of planned behaviour. *British Journal of Social Psychology*, 42, 393–410. http://dx.doi.org/10.1348/014466603322438224
- Sheeran, P., & Webb, T. L. (2011). From goals to action. In H. Aarts & A. Elliott (Eds.), Frontiers in social psychology: Goal-directed behavior (pp. 175–202). London, United Kingdom: Psychology Press.
- *Sheldon, A. W. (1996). Computer-assisted diet and exercise training in the behavioral treatment of Type I diabetes (Unpublished doctoral dissertation). University of Miami, Coral Gables, FL.
- *Sherwood, N. E., Crain, A. L., Martinson, B. C., Anderson, C. P., Hayes, M. G., Anderson, J. D., . . . Jeffery, R. W. (2013). Enhancing long-term weight loss maintenance: 2 year results from the Keep It Off randomized controlled trial. *Preventive Medicine*, 56, 171–177. http://dx.doi.org/10.1016/j.ypmed.2012.12.014
- Skinner, E. A., Edge, K., Altman, J., & Sherwood, H. (2003). Searching for the structure of coping: A review and critique of category systems for classifying ways of coping. *Psychological Bulletin*, 129, 216–269.
- Skoranski, A. M., Most, S. B., Lutz-Stehl, M., Hoffman, J. E., Hassink, S. G., & Simons, R. F. (2013). Response monitoring and cognitive control in childhood obesity. *Biological Psychology*, 92, 199–204. http://dx.doi.org/10.1016/j.biopsycho.2012.09.001
- *Smith, D. E., Heckemeyer, C. M., Kratt, P. P., & Mason, D. A. (1997). Motivational interviewing to improve adherence to a behavioral weight-control program for older obese women with NIDDM. A pilot study. *Diabetes Care*, 20, 52–54. http://dx.doi.org/10.2337/diacare.20.1.52
- Smith, J. L., & Mattick, R. P. (2013). Evidence of deficits in behavioural inhibition and performance monitoring in young female heavy drinkers. *Drug and Alcohol Dependence*, 133, 398–404. http://dx.doi.org/10 .1016/j.drugalcdep.2013.06.020
- Sobel, M. E. (1982). Asymptotic confidence intervals for indirect effects in structural models. In S. Leinhardt (Ed.), *Sociological methodology* (pp. 290–312). San Francisco, CA: Jossey-Bass. http://dx.doi.org/10.2307/ 270723
- *Spence, J. C., Burgess, J., Rodgers, W., & Murray, T. (2009). Effect of pretesting on intentions and behaviour: A pedometer and walking intervention. *Psychology & Health*, 24, 777–789. http://dx.doi.org/10.1080/08870440801989938
- StataCorp. (2009). Stata statistical software (Vol. 11th edition). Dallas, TX: College Station.
- *Steinberg, D. M., Tate, D. F., Bennett, G. G., Ennett, S., Samuel-Hodge, C., & Ward, D. S. (2013). The efficacy of a daily self-weighing weight loss intervention using smart scales and e-mail. *Obesity*, 21, 1789–1797.
- Stuckey, H. L., Boan, J., Kraschnewski, J. L., Miller-Day, M., Lehman, E. B., & Sciamanna, C. N. (2011). Using positive deviance for determining successful weight-control practices. *Qualitative Health Research*, 21, 563–579. http://dx.doi.org/10.1177/1049732310386623
- *Suffoletto, B., Calabria, J., Ross, A., Callaway, C., & Yealy, D. M. (2012). A mobile phone text message program to measure oral antibiotic use and provide feedback on adherence to patients discharged from the emergency department. *Academic Emergency Medicine*, 19, 949–958. http://dx.doi.org/10.1111/j.1553-2712.2012.01411.x
- *Suffoletto, B., Wagner, A. K., Arenth, P. M., Calabria, J., Kingsley, E., Kristan, J., & Callaway, C. W. (2013). Mobile phone text messaging to assess symptoms after mild traumatic brain injury and provide self-care support: A pilot study. *The Journal of Head Trauma Rehabilitation*, 28, 302–312. http://dx.doi.org/10.1097/HTR.0b013e3182847468
- *Sugden, J. A., Sniehotta, F. F., Donnan, P. T., Boyle, P., Johnston, D. W., & McMurdo, M. E. T. (2008). The feasibility of using pedometers and brief advice to increase activity in sedentary older women—A pilot

- study. *BMC Health Services Research*, 8, 169. http://dx.doi.org/10.1186/1472-6963-8-169
- Suls, J., Martin, R., & Wheeler, L. (2002). Social comparison: Why, with whom, and with what effect? *Current Directions in Psychological Sci*ence, 11, 159–163. http://dx.doi.org/10.1111/1467-8721.00191
- Sweeny, K., Melnyk, D., Miller, W., & Shepperd, J. A. (2010). Information avoidance: Who, what, when, and why. Review of General Psychology, 14, 340–353. http://dx.doi.org/10.1037/a0021288
- *Talbot, L. A., Gaines, J. M., Huynh, T. N., & Metter, E. J. (2003). A home-based pedometer-driven walking program to increase physical activity in older adults with osteoarthritis of the knee: A preliminary study. *Journal of the American Geriatrics Society*, 51, 387–392. http://dx.doi.org/10.1046/j.1532-5415.2003.51113.x
- *Tan, M. Y., Magarey, J. M., Chee, S. S., Lee, L. F., & Tan, M. H. (2011). A brief structured education programme enhances self-care practices and improves glycaemic control in Malaysians with poorly controlled diabetes. *Health Education Research*, 26, 896–907. http://dx.doi.org/10.1093/her/cyr047
- *Tate, D. F., Wing, R. R., & Winett, R. A. (2001). Using Internet technology to deliver a behavioral weight loss program. *Journal of the American Medical Association*, 285, 1172–1177. http://dx.doi.org/10.1001/jama.285.9.1172
- Te Velde, S. J., Wind, M., Perez-Rodrigo, C., Klepp, K.-I., & Brug, J. (2008). Mothers' involvement in a school-based fruit and vegetable promotion intervention is associated with increased fruit and vegetable intakes—The Pro Children study. The International Journal of Behavioral Nutrition and Physical Activity, 5, 48. http://dx.doi.org/10.1186/1479-5868-5-48
- *Thorndike, A. N., Sonnenberg, L., Healey, E., Myint-U, K., Kvedar, J. C., & Regan, S. (2012). Prevention of weight gain following a worksite nutrition and exercise program: A randomized controlled trial. *American Journal of Preventive Medicine*, 43, 27–33. http://dx.doi.org/10.1016/j.amepre.2012.02.029
- Triandis, H. C. (1977). *Interpersonal behavior*. Monterey, CA: Brooks/Cole.
- Triandis, H. C. (1980). Values, attitudes, and interpersonal behavior. In H. E. Howe, Jr., & M. Page (Eds.), *Nebraska symposium of motivation* (Vol. 27, pp. 195–259). Lincoln, NE: University of Nebraska Press.
- Tuckey, M., Brewer, N., & Williamson, P. (2002). The influence of motives and goal orientation on feedback-seeking. *Journal of Occupa*tional and Organizational Psychology, 75, 195–216. http://dx.doi.org/ 10.1348/09631790260098677
- Tukey, J. W. (1962). The future of data analysis. *Annals of Mathematical Statistics*, 33, 1–67. http://dx.doi.org/10.1214/aoms/1177704711
- *Turner-McGrievy, G., & Tate, D. (2011). Tweets, apps, and pods: Results of the 6-month Mobile Pounds Off Digitally (Mobile POD) randomized weight-loss intervention among adults. *Journal of Medical Internet Research*, 13, e120. http://dx.doi.org/10.2196/jmir.1841
- *van der Meer, V., Bakker, M. J., van den Hout, W. B., Rabe, K. F., Sterk, P. J., Kievit, J., . . . Sont, J. K. (2009). Internet-based self-management plus education compared with usual care in asthma: A randomized trial. Annals of Internal Medicine, 151, 110–120. http://dx.doi.org/10.7326/0003-4819-151-2-200907210-00008
- VanWormer, J. J., French, S. A., Pereira, M. A., & Welsh, E. M. (2008). The impact of regular self-weighing on weight management: A systematic literature review. *The International Journal of Behavioral Nutrition* and Physical Activity, 5, 54. http://dx.doi.org/10.1186/1479-5868-5-54
- Viswesvaran, C., & Ones, D. S. (1995). Theory testing: Combining psychometric meta-analysis and structural equations modeling. *Personnel Psychology*, 48, 865–885. http://dx.doi.org/10.1111/j.1744-6570.1995.tb01784.x
- *Wang, J., Sereika, S. M., Chasens, E. R., Ewing, L. J., Matthews, J. T., & Burke, L. E. (2012). Effect of adherence to self-monitoring of diet and physical activity on weight loss in a technology-supported behavioral

- intervention. *Patient Preference and Adherence*, 6, 221–226. http://dx.doi.org/10.2147/PPA.S28889
- Wang, Z., Kueffer, A., Wang, J., & Maercker, A. (2014). Use of an internet-based self-help program for trauma victims: Evaluation of dropout rates and their predictors. *Verhaltenstherapie*, 24, 6–14.
- Webb, T. L. (2006). Getting things done: Self-regulatory processes in goal pursuit. Social Psychological Review, 8, 2–13.
- Webb, T. L., Benn, Y., & Chang, B. P. I. (2014). Antecedents and consequences of monitoring domestic electricity consumption. *Journal* of Environmental Psychology, 40, 228–238. http://dx.doi.org/10.1016/j .jenvp.2014.07.001
- Webb, T. L., Chang, B. P. I., & Benn, Y. (2013). 'The ostrich problem': Motivated avoidance or rejection of information about goal progress. Social and Personality Psychology Compass, 7, 794–807. http://dx.doi.org/10.1111/spc3.12071
- Webb, T. L., Miles, E., & Sheeran, P. (2012). Dealing with feeling: A meta-analysis of the effectiveness of strategies derived from the process model of emotion regulation. *Psychological Bulletin*, 138, 775–808. http://dx.doi.org/10.1037/a0027600
- Webb, T. L., & Sheeran, P. (2006). Does changing behavioral intentions engender behavior change? A meta-analysis of the experimental evidence. *Psychological Bulletin*, 132, 249–268. http://dx.doi.org/10.1037/ 0033-2909.132.2.249
- Webber, J., Scheuermann, B., McCall, C., & Coleman, M. (1993).
 Research on self-monitoring as a behavior management technique in special-education classrooms—A descriptive review. *Remedial and Special Education*, 14, 38-56. http://dx.doi.org/10.1177/074193259301400206
- *Webber, K. H., Tate, D. F., & Michael Bowling, J. (2008). A randomized comparison of two motivationally enhanced Internet behavioral weight loss programs. *Behaviour Research and Therapy*, 46, 1090–1095. http://dx.doi.org/10.1016/j.brat.2008.06.008
- Webber, K. H., Tate, D. F., Ward, D. S., & Bowling, J. M. (2010). Motivation and its relationship to adherence to self-monitoring and weight loss in a 16-week Internet behavioral weight loss intervention. *Journal of Nutrition Education and Behavior*, 42, 161–167. http://dx.doi.org/10.1016/j.jneb.2009.03.001
- Wilde, M. H., & Garvin, S. (2007). A concept analysis of self-monitoring. Journal of Advanced Nursing, 57, 339–350. http://dx.doi.org/10.1111/j .1365-2648.2006.04089.x

- Williams, A. B., Fennie, K. P., Bova, C. A., Burgess, J. D., Danvers, K. A., & Dieckhaus, K. D. (2006). Home visits to improve adherence to highly active antiretroviral therapy: A randomized controlled trial. *Journal of Acquired Immune Deficiency Syndromes*, 42, 314–321. http://dx.doi.org/10.1097/01.qai.0000221681.60187.88
- Wilson, G. J., & Sherrell, D. L. (1993). Source effects in communication and persuasion research: A meta-analysis of effect size. *Journal of the Academy of Marketing Science*, 21, 101–112. http://dx.doi.org/10.1007/ BF02894421
- *Wing, R. R., Crane, M. M., Thomas, J. G., Kumar, R., & Weinberg, B. (2010). Improving weight loss outcomes of community interventions by incorporating behavioral strategies. *American Journal of Public Health*, 100, 2513–2519. http://dx.doi.org/10.2105/AJPH.2009.183616
- *Wing, R. R., Jeffery, R. W., Hellerstedt, W. L., & Burton, L. R. (1996). Effect of frequent phone contacts and Optional Food Provision on maintenance of weight loss. *Annals of Behavioral Medicine*, 18, 172–176. http://dx.doi.org/10.1007/BF02883394
- *Wing, R. R., Tate, D. F., Gorin, A. A., Raynor, H. A., & Fava, J. L. (2006). A self-regulation program for maintenance of weight loss. *The New England Journal of Medicine*, 355, 1563–1571. http://dx.doi.org/10.1056/NEJMoa061883
- Wood, L., Egger, M., Gluud, L. L., Schulz, K. F., Jüni, P., Altman, D. G., . . . Sterne, J. A. C. (2008). Empirical evidence of bias in treatment effect estimates in controlled trials with different interventions and outcomes: Meta-epidemiological study. *British Medical Journal*, 336, 601–605. http://dx.doi.org/10.1136/bmj.39465.451748.AD
- *Young, B. W., Medic, N., & Starkes, J. L. (2009). Effects of self-monitoring training logs on behaviors and beliefs of swimmers. *Journal of Applied Sport Psychology*, 21, 413–428. http://dx.doi.org/10.1080/10413200903222889
- Zizzo, D. J. (2010). Experimenter demand effects in economic experiments. Experimental Economics, 13, 75–98. http://dx.doi.org/10.1007/s10683-009-9230-z
- Zuckerman, M., Brown, R. H., Fischler, G. L., Fox, G. A., Lathin, D. R., & Minasian, A. J. (1979). Determinants of information seeking behavior. *Journal of Research in Personality*, 13, 161–179. http://dx.doi.org/10.1016/0092-6566(79)90028-X

Received May 23, 2014
Revision received February 6, 2015
Accepted May 20, 2015